ETALIN HYDRO ELECTRIC POWER COMPANY LTD. (EHEPCL)



ETALIN HYDROELECTRIC POWER PROJECT (3097 MW)

ARUNACHAL PRADESH, INDIA

PRE-QUALIFICATION DOCUMENT

(INTERNATIONAL COMPETITIVE BIDDING)

FOR

ETALIN/PACKAGE-5

EPC EXECUTION OF 11.4 KM LENGTH OF HRT (TANGON LIMB) AND ALL RELATED HYDRO-MECHANICAL (HM) WORKS INCLUDING ASSOCIATED ADITS, ROADS AND BRIDGES OF THE PROJECT COVERED UNDER THE PACKAGE.

JULY, 2014

PREQUALIFICATION INVITATION DOCUMENT (INTERNATIONAL COMPETITIVE BIDDING)

FOR

ETALIN/PACKAGE-5

TABLE OF CONTENTS

- Part-1 Invitation for Prequalification
- Part-2 Instructions to Applicants
- Appendix A Information for Applicants along with
 - Salient Features (as per approved DPR)
 - List of Drawings
- Appendix B Prequalification Forms
 - Form No.

Letter of Application

- 1 General Information
- 2 Sole Applicant / Joint Venture Record
- 2A Joint Venture Summary along with undertaking by each Partner of JV and Joint Venture Agreement
- 3 (3A & 3B) Technical Experience Record
- 4 Current Contract Commitments/Works in Progress
- 5 Financial Data
- 6 Quality Assurance
- 7 Letter of Undertaking by the Sub-Contractor
- 7A Joint Deed Undertaking Format
- 8 Undertaking from Parent/Holding Company
- 8A Parent Company Agreement format
- 9 Litigation History
- 10 Additional Information
- 11 List of Application Forms



Pre Qualification Document

PART-1 INVITATION FOR PRE-QUALIFICATION

ETALIN HYDRO ELECTRIC POWER COMPANY LTD. (EHEPCL) INVITATION FOR PREQUALIFICATION

INTERNATIONAL COMPETITIVE BIDDING

Ref. No EHEPCL/PQ-001/2014/Package- 5

Dated 18.07.2014

The Etalin Hydroelectric Power Project is being developed in Dibang Valley district of Arunachal Pradesh, India. The project envisages utilization of waters of Dri and Tangon rivers for hydropower generation. The two rivers are tributaries of Dibang river and meet near Etalin village. Downstream of the confluence, the river is called Dibang which forms a major tributary of the Brahmaputra.

The proposed installed capacity of the scheme on Dri is estimated at 1842 (307×6) MW and that for the scheme on Tangon at 1228 (307×4) MW. Riparian flows from both the limbs have also been proposed to be utilized for power generation of 27 MW (19.6 MW on Dri and 7.4 MW on Tangon). The total installed capacity of the project is 3097 MW.

The entire catchments of both Dri and Tangon are within the Indian Territory and the main Dibang river flows throughout its length within the state of Arunachal Pradesh. Thus, there are no interstate or international aspects involved with the development of the project.

The development rights of the project have been accorded to ETALIN HYDRO ELECTRIC POWER COMPANY LTD., herein after referred to as "EHEPCL" / "Owner", a joint venture company of Jindal Power Ltd. (JPL) and Hydro Power Development Corporation of Arunachal Pradesh Ltd. The JV intends to develop the project on Build, Own, Operate and Transfer (BOOT) basis. The project was initially identified by Central Electricity Authority (CEA) and pre-feasibility studies for the project were carried out by National Hydroelectric Power Corporation (NHPC). Subsequently, the project scheme was developed in detail and financially evaluated in the Detailed Project Report (DPR) which was scrutinized by the Central Electricity Authority (CEA) and other statutory organizations. The Techno Economic Clearance (TEC) for the project was accorded by CEA on 12th July' 2013 vide their letter no: 2/ARP/26/CEA/2010-PAC/3885-3917.

The Owner intends to implement the Project on split Engineering, Procurement & Construction (herein after referred to as EPC) basis for which it invites Pre-Qualification Applications on International Competitive Bidding (ICB) basis for the following works/contracts under the Project:

ETALIN/Package-5: EPC execution of 11.4 km length of HRT (Tangon Limb) and all related Hydro-mechanical (HM) works including associated Adits, Roads and Bridges of the project covered under the package

Estimated Completion Time: 72 months

Brief Scope of Work:

- i) Overall planning, design and engineering of all civil and HM structures of the Project covered under the package.
- ii) Execution of all civil works including roads and bridges works of the Project covered under the package.
- iii) Design, manufacturing, transportation, supply, erection, testing & commissioning of Hydro-mechanical works covered under the package.

Pre-Qualification (herein after referred as "PQ") is open to EPC Contracting Company / unincorporated Joint Venture(s) from any Country. Complete PQ document can be viewed / downloaded online through website <u>www.jindalpower.com</u> (herein after referred to as "Website"). Last date for submission of PQ Application is 26.08.2014 (15:00 Hrs IST). Subsequent amendments and/or extension of date, if any, for submission of PQ documents shall be posted only on the Website.A non-refundable fee of INR.100,000/- or USD 1,750 shall be payable as processing fee, at the time of submitting the PQ Application.. The non-refundable fee is to be paid in the form of a Demand Draft in favour of "Etalin Hydro Electric Power Company Ltd." payable at New Delhi, India.

Submission of Applications for Pre-Qualification along with all the required documents, information and prescribed processing fee must be received, in sealed envelope, on or before 26.08.2014 (15:00 Hrs IST). The envelope must be clearly marked "Application for Pre-qualification for ETALIN/Package-5 of Etalin Hydroelectric Power Project (3097 MW)".

Late/incomplete applications, applications without supporting requisite documents and applications without the requisite processing fee are liable to be rejected.

Only pre-qualified Companies/Joint Ventures will be invited to participate in the Bid. EHEPCL reserves the right to reject any or all Applications without assigning reason thereof and without any refund of processing fee.

Applicants in their own interest are advised to visit the Project site, to apprise themselves adequately to the extent required for preparation and submission of Application, well in time.



After completion of pre-qualification process, the Owner intends to call for submission of Bids from the pre-qualified Applicants, for which Bid document shall be issued to prequalified Companies/JVs free of cost.

Whom to Contact

For any further information on the Pre-Qualification Document, the Applicants may contact the Office of the Etalin Hydro Electric Power Company Ltd.

Contact Person

Mr. M.C.Bhardwaj Etalin Hydro Electric Power Company Ltd. Tower-B, 2nd Floor Plot No – 02, Sector-32 Gurgaon – 122001 Haryana, India

Phone- +91- 124-6612223 Mail Id: etalin.pq@jindalsteel.com



Pre Qualification Document

Part-2 INSTRUCTIONS TO APPLICANTS

INSTRUCTIONS TO APPLICANTS

1.0 SCOPE OF TENDER

- 1.1 ETALIN HYDRO ELECTRIC POWER COMPANY LTD. hereinafter referred to as "EHEPCL"/ "Owner", intends to implement Etalin Hydro Electric Power Project (3097 MW) located in Dibang Valley district of Arunachal Pradesh, India, invites Pre-Qualification Applications.
- 1.2 The Owner invites Applications from Companies / Joint Ventures on an International Competitive Bidding basis (ICB) for pre-qualification for the following EPC package of the Project.

Package No.	Details of Works	Period of Completion
ETALIN/Package-5	EPC Execution of 11.4 km length of HRT (Tangon Limb) and all related Hydro- mechanical (HM) works including associated Adits, roads and bridges of the project covered under the package.	

- 1.3 General information on the location, transportation and communication facilities, access to site, project layout, geology, hydrology, salient features etc. are given at Appendix-A, "Information for Applicants".
- 1.4 Pre-qualification is open to EPC contracting Companies and unincorporated Joint Venture(s) of Companies from any country that shall hereinafter be referred to as 'Applicants'.
- 1.5 For any clarification on the Pre-qualification Document, the Applicant shall send the request to the Owner through electronic mail/post. The Owner may respond to such request for clarifications, received earlier than 15 days prior to the deadline for submission of Application.
- 1.6 Before the deadline for submission of Application, amendments may be issued by the Owner to amend, supplement various provisions in the Pre-qualification Document. Any amendments issued by the Owner shall become part of the Pre-qualification Document and shall be uploaded only on the Website. To give prospective applicants reasonable time to take an amendment into account in preparing their PQ documents, the Owner may extend as necessary the deadline for submission of the Application.

The Applicants are advised to visit the Website regularly for any such updates, clarifications etc. The Applicants are advised to submit their queries, clarifications etc. through e-mail as well as hard copy.

The clarifications shall be updated on the Website only. The Applicants may re-visit the Website prior to submission of PQ for any such details.

1.7 Applicant to inform himself fully:

a) Local Conditions

It is imperative for each Applicant to fully inform himself of all Indian as well as local conditions, factors and legislation that may have any effect on their submissions for pre-qualification and execution of the work. No request will be considered for clarifications from the Owner regarding such conditions, factors and legislation.

b) Site Conditions

- 1.b.1 The Applicant is advised to visit and examine the Site where the works are to be executed, facilities are to be installed and its surroundings and obtain for itself on its own responsibility all information in this regard. The costs of visiting the site shall be at the Applicant's own expense.
- 1.b.2 The Applicant and any of its personnel or agents will be granted permission by the Owner to enter upon its premises and lands for the purpose of such inspection, but only upon the express condition that the Applicant, its personnel and agents will release and indemnify the Owner and its personnel and agents from and against all liability in respect thereof and will be responsible for death or personal injury, loss of or damage to property and any other loss, damage costs and expenses incurred as a result of such inspection.
- c) The Applicant shall be deemed prior to submitting his PQ to have:
- 1.c.1 satisfied itself as to the means of communication with and access to and through the Site, the accommodation it may require and the precautions and the times and methods of working;
- 1.c.2 satisfied itself as to the nature of the work time required for complete execution of work and materials necessary for the execution of the Works;
- 1.c.3 obtained for itself all necessary information as to the risks, contingencies and all other circumstances ;



- 1.c.4 inspected and examined the Site and its surroundings and carried out such surveys as it considers necessary
- d) For site visit the Applicant are requested to contact the undersigned:

Mr.V.B. Gupta	Mr.M.M. Madan	
Head (Projects)	President (Hydro)	
Etalin Hydro Electric Power Company Ltd	Etalin Hydro Electric Power Company Ltd	
District: Dibang Valley,	3 rd Floor, Tower-A,	
Arunachal Pradesh,	Plot No-02, Sector-32,	
India	Gurgaon -122001	
Phone No. : +91-3801-278283	Haryana, India	
E-mail: vinod_gupta@jindalsteel.com	Phone No.: +91- 124 6616019	
	E-mail : mm.madan@jindalsteel.com	

1.8 Method of applying

- 1.8.1 The Applicant shall necessarily furnish the Letter of Application and also fill up all the relevant Application Forms enclosed as Appendix-B herewith in Pre-qualification Document. The details shall be typed or written in indelible ink and shall be signed by a person or persons duly authorized and holding Power of Attorney for signing the PQ documents on behalf of the Applicant. A certified copy of the Power of Attorney shall accompany the application. All pages of the PQ document shall be signed by the person or persons duly authorized to sign the PQ document on behalf of the Applicant as stated above.
- 1.8.2 In case of a Joint Venture, the Applicant is required to enclose the original copy of Undertaking from each Partner along with the Application, as per Annex-1 to Form 2A of Appendix B. Further, the Application made by a Joint Venture, shall be signed by the authorized representatives of all the Joint Venture partners. Certified copy(ies) of the Power of Attorney issued to such authorized representatives by legally authorised persons of all partner Companies of the Joint Venture shall accompany the Application.

2.0 SUBMISSION OF APPLICATIONS

2.1 The PQ Application shall be prepared in one (01) original with one soft copy in CD and three (03) copies. The original and copy sets shall be clearly marked Original and Copy-1, Copy-2, Copy-3 respectively on the front cover of each set. In the event of discrepancy between original and copy, the original shall prevail.



2.2 Applications for Pre-qualification shall be submitted in a sealed envelope, in one Original, with one Soft copy in CD and three hard copies to:

Mr. M.C.Bhardwaj Etalin Hydro Electric Power Company Ltd. Tower-B, 2nd Floor Plot No – 02, Sector-32 Gurgaon – 122001 Haryana, India

Phone- +91- 124-6612223 Mail Id: etalin.pq@jindalsteel.com

2.3 The envelope and the contained Application should be clearly marked:

"Application for Prequalification for ETALIN/Package-5 of Etalin Hydro Electric Power Project (3097 MW)".

The name, mailing address, email id and telefax number of the Applicant shall be clearly indicated on the envelope.

- 2.4 A non-refundable fee of INR.100,000/- or USD 1,750 shall be payable as processing fee, at the time of submitting the PQ Applications.. The non-refundable fee is to be paid in the form of a Demand Draft in favour of "Etalin Hydro Electric Power Company Ltd." payable at New Delhi, India.
- 2.5 Late Application(s), incomplete Application(s), Application(s) without supporting requisite document(s) and Applications without the requisite processing fee is(are) liable to be rejected.
- 2.6 All the costs and expenses incidental to the Applicant towards preparation of PQ document, discussions, conferences, meetings, if any, including any discussions, technical and other presentation including any demonstrations, site visit etc. shall be to the account of the Applicant only and the Owner shall bear no liability whatsoever on such costs and expenses
- 2.7 The PQ prepared by the Applicant and all correspondence and documents related to the application of this package, exchanged by the Applicant and the Owner shall be written in English language only, provided that any printed literature furnished by the Applicant may be written in another language, as long as such literature is

accompanied by a translation in English language in which case, for purposes of interpretation of the document, the translation shall govern. Each page of the Translation shall be duly self-certified by the Applicant.

- 2.8 The Owner is also inviting PQ proposals for other packages of the Etalin Project. The Applicant may submit their PQ applications for one or more work package(s). However, the Applicants capability shall be evaluated for each package(s) separately as well as in combination so as to assess their competence to bid for one or more packages. Applicant, if desires to participate in other packages as well, has to submit a separate application as per requirement of the individual Package.
- 2.9 The Applicant should clearly indicate new design features/ new technologies used by them in the previous/ existing job executed by them which are relevant to the scope prescribed herein.
- 2.10 The Applicant shall confirm that it does not anticipate a change in Ownership/Control during the proposed period of execution of work (If such a change is anticipated, the scope and effect thereof shall be defined by the Applicant in its PQ Application).
- 2.11 The Applicant shall submit complete information that it has an established project management organization covering the areas related to engineering of equipment/systems, interface engineering, procurement of equipment and the necessary field services required for successful completion of work covered in the scope.
- 2.12 The Applicant is expected to examine all documents submitted by them. Failure to provide information which is essential to evaluate the Applicant's credentials, or failure to provide timely clarification or substantiation of the information supplied may result in rejection of the Application.
- 2.13 A Company/Joint Venture of such companies/ member of a Joint Venture may submit only one Application for the package under consideration. If a Company/Joint Venture/ member of a Joint Venture submits more than one Application singly or in a Joint Venture, all Applications where such Company is participating will be rejected. This however, will not apply in respect of Sub-Contractor(s) who may be proposed by one or more than one Company/Joint Venture. A Company submitting an Application individually or as a member of a Joint Venture cannot be a Sub-Contractor of another Applicant. The Applicant, if desires to participate in other package(s) as well, has to submit separate application as per requirement of the Package(s).



2.14 The Applicant has the option of sending PQ Application by courier or registered post or submitting it in the person and shall ensure that it reaches to the Owner by the date and time stipulated. Submission by Fax/Telex/e-mail will not be accepted..

2.15 Deadline for submission of PQ application

- a) PQ Application must be received by the Owner at the address specified above not later than 26.08.2104, 15:00 Hrs (IST). In the event of the specified date for submission of PQ Application being declared a holiday for the Owner, the Application will be received, up to the appointed time on the next working day.
- b) The Owner may, at its discretion, may extend this deadline for submission by amending the documents, in which case all rights and obligations of the Owner and Applicants will thereafter be subject to the deadline as extended.
- c) Any PQ Application received by the Owner after the submission deadline prescribed by the Owner, is liable to be rejected

3.0 QUALIFICATION CRITERIA

- 3.1 The pre-qualification will be subject to Applicant's fulfillment of the Qualification Criteria set and stipulated hereunder, substantiated by authentic and relevant information, documents and details in the prescribed formats (Appendix-B). Additional information in support of their claims of achievements may be furnished by Applicant in any form of their device and design translated in English.
- 3.2 The Applicants should have proven experience as EPC contracting Companies and/or unincorporated Joint Venture(s) of Companies in execution of any project with responsibility for Planning, Design & Engineering, Civil, Hydro-Mechanical and works of type, magnitude and nature similar to the items listed under at Para 3.3.1 hereunder. Only such experienced and capable entities shall apply for Prequalification.
- 3.3 The pre-qualification will be based on applicant fulfilling criteria set forth hereunder as the minimum:



3.3.1 Technical Criteria

3.3.1.1 Planning, Design & Engineering Services

a) <u>General Experience</u>

Experience in Planning, Design & Engineering of three Hydroelectric Projects for a period of at least five (05) years in preceding ten (10) years, as Owner's/EPC Contractor's Consultant or as a member of EPC consortium out of which one should be of minimum 400 MW. Out of the three, at least one project of minimum 300 MW should be completed.

b) <u>Specific Experience</u>

Experience in detailed Design & Engineering of the following components in a completed hydropower project during the last fifteen (15) years

- (i) Engineering for pressure tunnels of minimum 8m finished dia.
- (ii) Appurtenant hydraulic structures associated with the tunnel.

3.3.1.2 Civil Works

a) <u>General Experience</u>

Experience, as prime contractor or as partner in a joint venture, of executing a major civil structure in a Hydropower development Project for a period of at least five (5) years in preceding fifteen (15) years.

b) <u>Specific Experience</u>

Experience of executing in the last twenty (20) years, the following components in ongoing/completed project(s):

1. Tunnel

- Completion of a lined pressure tunnel of minimum finished diameter of 9m and 5km. long with average heading/full face excavation progress of at least 50m per month from one face for 1500 m length.
- (ii) Average concrete lining (overt) progress of minimum 100m per month from one tunneling face in a tunnel of minimum 9m finished diameter.

Notes:

- 1 Average progress per month shall be the average of progress achieved in a period of 12 months (continuous, including monsoon).
- 2 It shall not be necessary for an applicant to meet each of the sub-criteria (denoted as (i), (ii), etc.) from the same example/project.
- 3 Communication address of the concerned Project Authority/Employer with fax, telephone, and e-mail address shall be attached for each of the references, shown as meeting the criteria.

3.3.2 Financial Criteria

3.3.2.1 Turnover

Average Annual Construction Turnover of the Applicant (collectively by partners in case of a Joint Venture) for the preceding five (05) financial years shall be at least the amount specified hereunder:

US\$ 70 Million

Note: Sub-Contractor's turnover shall not be considered.

3.3.2.2 Profitability

The Applicant's should have earned 'Profit before Taxes' in three (03) years out of the preceding five (05) financial years. However, if losses are reported in two (02) years, it should not be in two consecutive years prior to the date of submission of the Applications.

3.3.2.3 Net Worth

The Net Worth of the Applicant should be positive and not less than the amount of its Equity Share Capital including Share premium in atleast four (04) of immediately preceding five (05) financial years. The minimum networth requirement is considered as **US\$ 35 million** as on end date of last Financial Year preceeding the application submission date for which audited financial statements are available.

The Net Worth shall be calculated based on subscribed and paid up Share Capital plus Share Premium plus Free Reserves plus Unallocated Balance/ Surplus amount of Profit and Loss account, less (a) Expenses not written off, (b) Accumulated losses in Profit and Loss Account, if not reduced from reserves and surplus. The



Revaluation Reserves, Capital Reserves and amount of intangible assets like goodwill etc. will not be taken into account while calculating the Net Worth..

3.3.2.4 Working Capital

The minimum working capital (current assets minus current liabilities) is considered as **US \$ 18 Million.**

For this purpose current assets and current liabilities will be considered as classified in the audited balance sheet for the year immediately preceding the date of opening of Application(s). In case current assets and/or current liabilities are not classified separately in audited Balance Sheet, a certificate from Statutory Auditor/Certified Public Accountant carrying out the Statutory Audit, for current assets and/or current liabilities, as the case may be, clearly defining the items considered for the same, should be enclosed. However, trade payables shall be a part of current liabilities. If the Working Capital calculated from the audited Balance Sheets is negative then such working capital shall be treated as zero. In case there is a shortfall in the Working Capital as per this, the unutilized Cash Credit Limits sanctioned to the Applicant by the Banks / Financial Institutions of international repute shall be considered to meet the shortfall. The statement displaying cash credit limits should not be more than three months old as on the last date for submission of application.

The working capital requirements should be satisfied by individual partner's of Joint Venture in proportion to their participation share in Joint Venture.

In case of Applicant associating sub-contractor(s), the Applicant shall meet the working capital requirement.

3.3.2.5 Bid Capacity

The available Bid Capacity of the Applicant at the time of submission of PQ, calculated as under should not be less than the estimated cost of the work:

Available Bid Capacity = $2.0 \times A \times N - B$,

- Where; A = Maximum value of works executed in any one year during last five (05) years
 - N = Number of years prescribed for completion of the Subject contract Package i.e. 72/12 = 6 Years.



B = Value of existing commitments (as on submission date) and ongoing works to be completed in the next 'N' years.

The Applicant shall submit documentary evidence together with a certificate from its statutory auditors in support of establishing 'A' and 'B' above, along with their Application. The provision as above for bid capacity shall be the qualification criteria. However, details as mentioned above shall be required to be re-submitted by the bidder and shall be reassessed at the time of evaluation of Technical/Price Bid invited from prequalified bidders and if Bid Capacity is found falling short of requirement as per above norms, the Award of work shall not be placed on such Company/JV.

Notes:

- 1. For conversion to US\$, the exchange rate at the end of the respective accounting year shall be considered.
- 2. Other income shall not be considered for arriving at Annual Construction Turnover.
- 3. The Applicant's financial evaluation viz a viz the requirement as stipulated above shall be done on the basis of duly printed (offset) Annual Report for the immediately preceding 5 (five) years submitted by the Applicant along with the application. Further, standalone audited Annual Financial Statement of Applicant shall be forming part of the Annual Report.

In case, Applicant has not submitted the above mentioned Annual Report along with Application, then a certificate from CEO / CFO/ Head of Finance of the Applicant shall be submitted mentioning that the requirement of Annual Report as per governing law of country is not mandatory. In such cases duly notarized copies of Audited Printed Annual Financial Statement (Balance Sheet, Profit & Loss Statement, Cash Flow Statement, Auditor's Report thereon including all relevant Schedules / Annexure etc.) for the immediately preceding five (05) years shall be submitted by the Applicant along with the Application.

4. In case where audited financial results for the immediately preceding year are not available/audited, then applicant shall furnish unaudited accounts & declaration to this effect duly certified by Statutory Auditor/Certified Public Accountant.



- 5. The Applicant shall further provide Statutory Auditor's/Certified Public Accountant's certificate specifying the Construction Turnover, Profitability, Working Capital and Net Worth of the Applicant (calculated as per above laid down criteria) as on the closing date of the immediately preceding five (05) Financial Years.
- 6. Wherever, the Annual Report / duly notarized copies of Audited Printed Annual Financial Statement are in language other than English then copy duly translated & printed in English language and certified by approved / recognized English Translator (copy of approval/recognition of Translator to be attached) and Self-Certified by the Applicant shall be submitted along with Application.
- 7. In addition to above, wherever audited printed Annual Financial Statement contain turnover pertaining to other activities besides construction turnover of Applicant and breakup of construction turnover is not directly available from such financial statements, then statement of account depicting the construction turnover for that year duly certified by their Statutory Auditor/ Certified Public Accountant carrying out the statutory audit shall also be enclosed with the Application.
- 8. For the Purpose of compliance to the stipulated turnover criteria given at Financial Criteria, the construction turnover from Joint Ventures(s)/ proposed JV partner (s) as declared by all partners shall also be considered. The proportionate JV Turnover shall be certified by their statutory Auditor if that is not appearing in the Audited Financial Statement

4.0 NATURE OF APPLICANTS:

4.1 Joint Venture Applicants

In case of an Application from a Joint Venture, it shall comply with the following minimum qualifying requirements:

(i) All the partners in a Joint Venture shall appoint one Lead Partner and all the partners should be incorporated legal entities, as an agency, company or society.



- (ii) The number of partners in the Joint Venture including the Lead Partner shall not exceed five (03).
- (iii) The Lead Partner of the Applicant (Joint Venture) shall fully meet the following:
 - General Experience criteria specified at para 3.3.1.2 above, and
 - Average annual Construction turnover more than 50% of criteria specified in para 3..3.2.1 above, and
 - Specific Experience

The requirement as specified in para 3.3.1.2 b) 1

- (iv) The other partner(s) shall individually meet the following requirements:
 - One or more of the Technical Criteria given under para 3.3.1 (viz. Planning, Design & Engineering, Civil Works) other than that to be met by the Lead Partner as specified under 4.1 (ii) above, and
 - Average Annual Construction/Consultancy Turnover, as the case may be, shall not be less than 20% of criteria, specified under Financial Criteria.
- (v) The Specific Experience for each component to be met individually by the Lead Partner or other partner, as the case may be, and not collectively.
- (vi) All the partners of the Joint Venture should individually fulfill the Net Worth and Profitability criteria.
- (vii) The Joint Venture proposed should collectively satisfy, as a whole, the requirements specified above.
- (viii) The 'Bid Capacity' and "working capital" requirements should be satisfied by individual partner of Joint Venture in proportion to their participation share in Joint Venture.
- (ix) Lead partners of the Joint Venture/Consortium should have at least 50% participation share.



4.2 Applicant's Capability associating Sub-Contractor

In case the Applicant does not have all requisite specific experience and also does not wish to enter into a Joint Venture or wants to restrict the joint venture partnership, he can associate sub-contractor(s) for specified activities in which he does not have the relevant experience.

Specific Experience of a Sub-Contractor, if proposed to be associated by the Applicant, shall be evaluated subject to the fulfillment of the following requirements and also the Applicant submitting additional information for the proposed Sub-Contractor(s) in Form 7.

- 4.2.1 The Applicant himself to fully meet at least the following:
 - General Experience criteria specified under para 3.3.1.2 above, and
 - Financial Criteria as specified under para 3.3.2 above, and
 - Specific Experience criteria specified in para 3.3.1.2 b) 1; and
 - The number of major Sub-Contractor(s) not to exceed 2 (two)
- 4.2.2 The proposed Sub-Contractor(s) shall individually meet the following:
 - Sub-Contractor(s) shall meet Technical Criteria mentioned under para 3.3.1 relevant to its proposed scope of work, other than that to be met by the Applicant as per clause 4.2.1. above.
- 4.2.3 The Applicant and his proposed Sub-Contractor(s) should collectively satisfy, as a whole, the Technical Criteria specified under para 3.3.1.
- 4.2.4 The Sub-Contractor so proposed shall be financially sound. Annual Reports along with audited Balance sheets for immediately preceding five (5) financial years shall be submitted. In case where audited financial results for the immediately preceding year are not available/audited, then applicant shall furnish unaudited accounts & declaration to this effect duly certified by Statutory Auditor/Certified Public Accountant.
- 4.2.5 The Applicant shall further provide Statutory Auditor's/Certified Public Accountant's certificate specifying the Construction Turnover (Construction Consultancy turnover in case of Planning, Design and Engineering Consultant), Profitability, Working Capital and Net Worth of the Applicant (calculated as per above laid down criteria) as on the closing date of the immediately preceding five (05) Financial Years.



4.2.6 The Applicant and his sub-contractor(s) should submit separate undertakings that the Applicant/sub-contractors shall be responsible for execution of that item of work for which they claim to have specific construction experience.

5 APPLICATIONS BY MERGED/ACQUIRED/SUBSIDIARY COMPANIES

In case of an Applicant Company, formed after merger and / or acquisition of other companies, past experience and other antecedents of the merged / acquired companies will be considered for qualification of such Applicant Company provided such Applicant Company continues to own the requisite assets and resources of the merged / acquired companies needed for execution and successful implementation of the work package put to tender. Similarly, if the Applicant Company is a Subsidiary Company and applies for pre-qualification on the unconditional technical and financial strength of the Parent / Holding Company, the same shall be considered provided the Parent / Holding Company commits to sign a Separate Agreement with EHEPCL (as per Application Form-8A) confirming full support for the technical and financial requirements of the Subsidiary Company and commits to take up the work itself in case of non-performance by the Subsidiary Company in the event of award of the work to the Applicant Subsidiary Company. An undertaking by the Parent / Holding Company to this effect shall be submitted along with the Pre-qualification Application (as per Application Form 8). A subsidiary company intending to prequalify on the strength of Parent / Holding Company shall not be allowed to participate as a 'Sub-Contractor' except for Design & Engineering and E&M works contractors.

For the purpose stated herein above in this clause, 'Parent Company' shall mean the 'Holding Company' owning majority (more than 50%) shares of such Applicant (Subsidiary) Company. Similarly by extensions of this interpretation, if "A" is owned by a 'Holding Company' "B" which in turn is owned by another 'Holding Company' "C", then "C" is construed as the 'Parent Company' of "A" as well as and so on. An apex 'Parent Company' may own number of independent Subsidiary / Group Companies and if any of these Subsidiary / Group Company commits assured support and unhindered access to its assets and resources to another Subsidiary / Group Company (Applicant in this case) under the same apex 'Parent Company' then experience and other credentials of such Subsidiary / Group Company shall be considered for Pre-qualification of the Applicant Subsidiary Company provided such commitment is evident / authorized and guaranteed by the apex 'Parent Company'.

In case Applicant Company (Subsidiary Company) gets qualified and awarded the work package, the Parent / Holding Company will be required to furnish an additional performance bank guarantee of value equivalent to (5%) five percent of the Contract Price or portion of work (where the Subsidiary Company is Joint Venture Partner) as the case may be, in addition to normal Performance Bank Guarantee to be submitted by the Applicant Company to the Employer besides entering into a separate Agreement as mentioned in Form 8A of the document. The experience of subsidiary companies of the Parent / Holding Company will be considered experience of the Parent / Holding Company.

However, in case the proposed partner/sub-contractor for Planning, Design & Engineering works and Electromechanical works of dam toe power house does not meet financial requirements by himself then for fulfillment of financial criteria, financial evaluation vis-à-vis the requirement as stipulated above shall be done on the basis of consolidated printed Annual Report for the immediately preceding 5 (five) years of the Parent Company/Apex Parent Company submitted by the Applicant along with the Application.

6 LOCAL REPRESENTATION

- a) Foreign Applicants, if they have in India a local representation/Indian Agent, shall indicate the name of such person or firm and also shall furnish the following information:
 - i) The precise relationship between the Applicant and his Indian Agent.
 - ii) The mutual interests which the Applicant and the Indian Agent have in business of each other.
 - iii) Any payment which the Indian Agent receives in India or abroad from the Applicant whether as a commission for the Contract or as a general retainership fee.
 - iv) Indian Agent's Income Tax Permanent Account Number.
 - v) Applicant's Income Tax Permanent Account Number.
 - vi) All services to be rendered by the Indian Agent whether of general nature or in relation to the particular Contract.
 - vii) Details of their Registered Office in India

Any other technical data and further information or details, the Applicant wishes to submit in addition to the details asked for above as well as descriptive catalogues and drawings etc. may be enclosed along with above information.

b) If the Applicant gives any wrong or misleading information and/or conceal any material fact/ information which can impact the decision of the Owner, the Owner hereby reserves the right to reject such proposal.

The proposal submitted shall become the property of the Owner with no obligation to return the same to the Applicant

7 DISQUALIFICATION/INELIGIBILITY OF APPLICANT

Even though the applicant(s) meet the pre-qualification criteria, they shall be disqualified if they have:

- a) Been involved in the Corrupt or Fraudulent or collusive or coercive Practices; and/or
- b) Made misleading or false representation(s) in the forms, statements and attachments submitted in proof of the qualification requirements; and/or
- c) Record of poor performance such as abandoning the works, termination of its awarded work, serious litigation history, or financial failures etc.
- d) The Applicant /any member partner of the JV / Consortium shall not have been declared ineligible for poor performance / failure issued by the Govt. of India / State Govt. / Govt. Deptt. / PSU / World Bank / Asian Development Bank. A declaration to this effect shall be submitted by the applicant.

8 QUALITY ASSURANCE

The Applicant should have its own Quality Assurance System for carrying out its regular business activities conforming to international standards such as ISO or equivalent. Details of Applicant's Quality Assurance System shall be provided in Form No. 6. In case of Joint Venture and Sub-contractors, the above details of each separate entity need to be provided.



9 LITIGATION HISTORY

The Applicant shall provide accurate information in Form-9 about any litigation or arbitration resulting from contracts completed or ongoing under its execution over the last ten (10) years. In case of consistent history of awards against the Applicant or any partner of a Joint Venture may result in rejection of PQ Application.

10 GENERAL

- 10.1 In case of a Joint Venture Applicant, the composition of the Joint Venture and role and responsibility of each constituent, the proposed participation share of each partner along with items of work to be executed by each partner shall be brought out as per the requirement of Appendix-B, Form 2A hereto. An undertaking shall be submitted by each partner of the Joint Venture in the format attached as Annex-1 to Form 2A. The Joint Venture Agreement, to be submitted along with Technocommercial bid, shall be on the lines of the format attached as Annex-2 to Form 2A.
- 10.2 In the event of the Contract being awarded to an Applicant in association with Sub-Contractor(s), each Sub-Contractor shall be responsible for execution of that item of work for which it claims to have Specific Experience. An undertaking to this effect shall be furnished by each such Applicant in the format attached as Form 7. In all such cases, separate undertaking from each of the proposed Sub-Contractors, shall accompany the PQ Application.
- 10.3 An Applicant proposing to associate Sub-Contractor(s) shall be required to submit an Undertaking (along with their PQ application) as per the Form-7 with the proposed Sub-Contractor(s) to ensure their association for the successful performance and completion of that work. The Joint deed of Undertaking as per Form-7A shall be submitted along with the PQ Application, duly initialed, by the Applicant and the proposed Sub-Contractor. The deed shall be subsequently signed on non-judicial stamp paper and submitted with the bid. Further, in case of award, these Sub-Contractor(s) will be required to furnish an additional performance bank guarantee of value equivalent to 2.5% of their portion of work value in addition to Contract Performance Bank Guarantee to be submitted by the qualified Applicant. Change of the proposed Sub-Contractor(s) after award of works shall be allowed only in exceptional circumstances, with prior approval of the Owner.
- 10.4 Applicant or any of the partners in case of a Joint Venture or one of his proposed Sub-Contractor claiming to have past experience by virtue of being a partner of a



Joint Venture (which executed a particular work in the past), shall make their presentations in Prequalification Forms 2, 3, 3A, 3B and 5 for such experience. The specific construction experience of such Sole Applicant/JV partner/ Sub-Contractor(s) shall be considered as per their role and scope of work in such Joint Venture(s) for which they will have to adduce documentary evidence of their role and scope of work in aforesaid Joint Venture Contract(s).

- 10.5 If the performance of the Applicant or any of the partners of Joint Venture/ Sub-Contractors, in a current /past contract for any major work is unsatisfactory, the Applicant is liable to be disqualified.
- 10.6 Subsidiary Companies will not be pre-qualified as sub-contractors on the basis of experience of their Parent Company except for Planning, Design and Engineering Consultancy firms and Electro-Mechanical works contractors. In these cases the Parent/Holding Company shall submit a written undertaking as per the attached format given in Form 8; evincing its full support for the technical and financial requirements of the Subsidiary Company and further commit to take up the work itself and shall be fully responsible to complete the same, in case of non-performance/ un-satisfactory work by the subsidiary company in the event of award of the work to the applicant Subsidiary Company. In case of award of work, the Parent/Holding Company of the proposed Subsidiary Company shall enter into an agreement with the EHEPCL / Owner as per the format attached as Form 8A before signing of the main Contract.

10.7 **Owner's Right to Accept or Reject Applications**

The Owner without incurring any liability to Applicant(s) for whatsoever and without assigning any reasons thereof reserves the right to:

- (a) Amend the Scope of Work, to be tendered
- (b) Reject or accept any application including on account of national defence, and security considerations.
- (c) Cancel the pre-qualification process and /or reject any/all Applications.

The Owner will not entertain or be liable for any claim for cost and expenses in relation to the preparation of PQ to be submitted. The Owner will neither be liable for any such actions nor be under any obligation to inform the applicant of the ground of his decision.



- 10.8 Only those Applicants who have been Pre-qualified under this procedure will be informed and further invited to submit their Techno-commercial bid.
- 10.9 The Owner, solely at its own discretion, reserves the right to consider the deviations in above Pre-qualifying criteria.
- 10.10 The Owner may impose certain restrictions on the foreign companies, participating in any form, and their employees in view of national Security, in the project situated in the sensitive region and border areas. The Owner shall obtain clearance of Govt. of India regarding security implications prior to pre-qualifications of such company.



Pre Qualification Document

Appendix-A INFORMATION FOR APPLICANTS



1.0 PREAMBLE

Jindal Power Limited (JPL), the major stake holder of Etalin Hydro Electric Power Company Ltd., is India's leading integrated power utility company in the private sector. At present, JPL has operational power generation capacity of 2437MW in thermal sector, with another 2400MW (4 x 600MW) of thermal power plant capacity under execution. Project portfolio (15,660MW) is in various stages of operation, implementation and planning.

JPL has signed agreements for developing 6100MW hydroelectric projects in Arunachal Pradesh, India. The hydro power portfolio of the company includes 3097MW Etalin HEP, 680MW Attunli HEP, 1800MW Kamala HEP and 22MW Anonpani Small HEP.

2.0 PROJECT OVERVIEW

2.1 General

The development rights of Etalin project have been accorded to Etalin Hydro Electric Power Company Ltd. (EHEPCL), a joint venture company of Jindal Power Ltd. (JPL) and Hydro Power Development Corporation of Arunachal Pradesh Ltd. The JV intends to develop the project on Build, Own, Operate and Transfer (BOOT) basis. The project was initially identified by CEA and pre-feasibility studies for the project was carried out by NHPC. Subsequently, the project scheme was developed in detail and financially evaluated in the Detailed Project Report (DPR) which was scrutinized by the Central Electricity Authority (CEA) and other statutory organizations. The Techno Economic Clearance (TEC) for the project was accorded by CEA on July 12, 2013 vide their letter no: 2/ARP/26/CEA/2010-PAC/3885-3917.

The Project is located in Dibang Valley district of Arunachal Pradesh and envisages utilization of waters of Dri and Tangon rivers for hydropower generation. The two rivers are tributaries of Dibang river and meet near Etalin village. Downstream of the confluence, the river is called Dibang which forms a major tributary of the Brahmaputra.

The Etalin project is located upstream of Dibang project and is the largest hydroelectric project presently being developed in the country. The Project is designed as a run-of-the-river scheme having diurnal pondage by constructing diversion dams on Dri and Tangon rivers and diverting the water through two separate waterway systems to utilize the available heads in a common powerhouse located at the confluence.

The proposed installed capacity of the scheme on Dri is estimated at 1842 (307 x 6) MW and that for the scheme on Tangon at 1228 (307 x 4) MW. Riparian flows from both the limbs have also been proposed to be utilized for power generation of 27MW (19.6MW on Dri and 7.4MW on Tangon). Hence, the total installed capacity of the project is 3097MW.

The entire catchments of both Dri and Tangon are within the Indian territory and the main Dibang river flows throughout its length within the state of Arunachal Pradesh. Thus, there are no interstate or international aspects involved with the development of the project.

2.2 Details of Proposed Scheme

The Etalin Hydroelectric project consists of two independent headworks and water conductor systems (one each on Dri and Tangon rivers), and a common underground powerhouse complex. The project is planned as a run-of-the-river scheme with sufficient storage for meeting daily peak hour energy generation requirements.

A brief description of project components (as per the approved DPR) is given hereunder. All civil structures upstream of the powerhouse are independent for each limb of the project.

<u>Dri Limb</u>

- Four nos. 10.9m diameter circular diversion tunnels, three on the right bank of 338m, 461m, 594m lengthand one 692m long for left bank with upstream and downstream coffer dams.
- 101.5m high concrete gravity dam with top at El. 1047.0m and deepest foundation level at El. 945.5m; the existing average riverbed level at the dam axis is El. 968m.
- Intake structure.
- 11.3m diameter circular shaped 10.722km long concrete lined Headrace Tunnel.
- Restricted orifice type vertical Surge Shaft, 26m in diameter & 132m high.



• Three 5.6m diameter pressure shafts which emanate from the surge shaft and bifurcate to form six unit pressure shafts of 4m diameter, each. The shafts are about 512m long, out of which 377m is in vertical drop (in two parts, separated by a horizontal limb at about mid-height).

Tangon Limb

- Three nos., 11.5m diameter circular diversion tunnels with upstream and downstream coffer dams.
- 80.0m high concrete gravity structure with top at El. 1052.0m and deepest foundation level at El. 972m; the existing average riverbed level at the dam axis is El. 1003m.
- Intake structure.
- 9.7m diameter circular shaped 13.045km long concrete lined Headrace Tunnel.
- Restricted orifice type vertical Surge Shaft, 21m in diameter & 137m high.
- Two 5.6m diameter pressure shafts which emanate from the surge shaft and bifurcate to form four unit pressure shafts of 4m diameter, each. The shafts are about 512m long, out of which 377m is in vertical drop.

Common Powerhouse

A common Underground Powerhouse, 352m (L) x 23.5m (W) x 59.73m (H), accommodates six units of 307MW each for Dri limb in one machine hall and four units of 307MW each for Tangon limb in another machine hall, with a control room in the middle.

Common Transformer Hall

A common Underground Transformer Hall, 349.6m (L) x 16.5m (W) x 24.8m (H) accommodates 19 single phase transformers for Dri limb and 13 single phase transformers for Tangon limb.

Tailrace Tunnels

The main TRT for Dri limb is of 11.3m diameter while that of the Tangon limb is of 9.5m diameter. Both tailrace tunnels are circular in shape.

Dam-toe Powerhouses

The dam-toe powerhouses provided to use the riparian discharges are located on the left bank of the rivers, just at the toe of the two dams. They are surface structures and house one vertical axis Francis turbine in each case.

2.3 Accessibility

The project is located in Dibang Valley district of Arunachal Pradesh, a large, sparsely populated state situated in the North-Eastern part of India. Anini, the headquarter of Dibang Valley district is around 240km from Roing, an important town in the area and district headquarter of Lower Dibang Valley district. Roing is at about 110km from Tinsukia, the nearest railhead to the project. The nearest airport is at Dibrugarh, about 60km from Tinsukia.

Figure-1 shows the location of the Project on the map of Arunachal Pradesh.



Figure-1: Project Location

Etalin village can be reached by a single lane road which connects Roing to Anini via Hunli. The road crosses a high altitude Mayodia pass (El. 2665m) between Roing and Hunli and is frequently blocked by ice and snow during peak winter months.

Roing is connected to Tinsukia via NH-37 and a district road. The road crosses river Lohit at Dhola Ghat, about 50km from Roing. Distance from Dhola Ghat to Tinsukia is 60km. Various alternatives are available to reach project site. The contractor may choose/decide the best alternative to transport the construction material/equipment. Project's equipment and material can also be transported to Tinsukia by rail or to Dhola Ghat by waterway. A bridge is also under construction at Lohit river connecting Dhola and Sadiya Ghats. Personnel can travel to Dibrugarh by air and reach the project site by road via Tinsukia. A helipad is available at Anini.

Access route to project is shown in Figure-2.

Figure-2: Project Access

The other alternative motorable route is available from Tinsukia-Rupai-Namsai-Wakro tezu-Shantipur-Chapakhowa-Roing (300 km).

The diversion structure on Dri limb is located near Eron village, around 22km from Etalin, along Etalin-Anini road. The diversion structure on Tangon limb is located near Avonli village, which 17km from Etalin along Etalin-Maliney road.

2.4 Infrastructure, Project Roads & Bridges

Elaborate infrastructure works are required for constructing Etalin project.

A single lane road leads to the powerhouse site and Dri and Tangon limbs of project. The road is maintained by BRO. To execute the various civil works, roads would be required for linking various work sites to other sites and to job facility areas. The project roads will be at a workable gradient (a grade of 1:15). These roads would be connected to the existing roads in the area or to other project roads. The proposed road network is envisaged to be about 50km long.

Eight numbers of permanent and temporary bridges would be constructed to cross the waterways falling in the alignments of the roads.

2.5 Construction Power

There is no grid power available in the region. Therefore the contractor has to make its own arrangements of power supply.



2.6 Climatic Condition

The Project area falls in Climatic Zone III and experiences significant rains during monsoons. Rainfall generally occurs from May to October while the months of November to February are generally dry. Significant rains are also seen during March and April in some years. Yearly rainfall averages between 2000 and 4000mm and relative humidity is quite high; average of 90% in a year. Temperature varies widely during the year and decreases rapidly with altitude; in the higher reaches the temperature may fall to as low as 2°C in winter months. Summer temperature in the foothills rises up to 45°C.

2.7 Hydrology

The catchment area of Etalin project up to the proposed dam site on Dri limb is 3685km². and the catchment area up to the dam site on Tangon limb is 2573km².

EHEPCL has installed three gauge and discharge measurement sites as well as an all-weather station in the project area, but this data is understandably only for a short period. Long term stage and discharge data is available at

- Elopa, CA of about 11666km²; data for 8 years (1998-2005), and
- Munli, CA of about 11276km², for about 8 years (2002-2008/09)

Both these stations are on Dibang river, downstream of the project. Reliable long term rainfall data is available at Roing and Jiagaon, also downstream of the project area. The available data has been checked for consistency and useful data has been identified. Using the above data and various correlations, reconstruction of long term flow series has been carried out at Elopa.

The observed data at Elopa has also been used and a complete series from the period from 1986 to 2008/09 has been developed at Elopa. The Elopa series has been appropriately transposed to the dam sites of Dri and Tangon limbs of the project.

Hydrological studies of the project have been concurred by Central Water Commission as part of approval of the DPR.

2.8 Physiography

Physiographically the state Arunachal Pradesh could be divided into four distinct domains namely:



- Himalayan ranges
- Mishmi Hills
- Naga Patkai ranges
- Brahmaputra plains

The Himalayan ranges in Arunachal Pradesh are the eastern most part of the Great Himalayan ranges and occurs as a gigantic crescent with its convex side towards south and extends from Eastern border of Bhutan to Dibang and Lohit valleys in the east, abutting against Mishmi hills. They are divided into following four parallel linear zones:

- (a) Tethys or Tibetan Himalaya to the North.
- (b) Higher Himalaya
- (c) Lesser or lower Himalaya
- (d) Sub Himalaya to the South.

Lesser Himalayan hill ranges lying between the Higher Himalayas in north and Sub Himalayan in south are of lesser height with elevation ranging from 2500 to 4000m. The width is about 80-90km. The southern limit with Sub Himalaya is defined by Main boundary fault.

2.9 Geology

Regionally, the area of the proposed project is located on the eastern limb of the Eastern Syntaxial Bend (ESB) in eastern part of Arunachal Pradesh that exposes rocks ranging in age from Proterozoic to Tertiary and recent deposits.

The project area located in the Dri and Tangon valleys exposes the Mishmi Group of rocks, comprising dominantly diorite – granodiorite – granite (Mishmi Diorite - Granodiorite – Granite complex) with occasional bands of mafic rocks and schists, and biotite gneisses, metamorphosed to medium to high grade.

<u>Dri Limb</u>

The selected dam site is suitably characterized by a straight course of river with a gentle and narrow valley for more than 200m length. Rock exposures comprising of granodioritic gneiss with minor shear/ fracture zones at places have been observed on both the abutments up to dam top level. Beyond that level minor patches of thin

overburden are occasionally seen on the left abutment. The thickness of overburden in the riverbed at the site varies between 10.5m and 19.5m. The deepest bedrock level is at El. 945.5m in the riverbed along the proposed dam axis. There are no significant shear zones, traversing the rock mass either in the riverbed or in the abutments.

The headrace tunnel (HRT) is expected to encounter granodiorite gneiss and biotite as tunneling media. A considerable length is also expected to encounter calcareous quartzite/marble bands, with thickness of individual bands being up to 230m.

Tangon Limb

At the selected dam site, bedrock is exposed on steep left abutment right from riverbed level and extends up to road level located about 200m above riverbed and beyond that. The right abutment is disposed at moderately steep angle and is covered by overburden comprising fluvial deposits up to El. 1060m and slope wash deposits above that.

Bedrock exposed at the site generally includes granodioritic/diorite gneiss belonging to Lohit Granodioritic Complex, biotite gneiss and quartzite which grades into calcareous quartzite and impure marbles belonging to Ithun Formation that represents meta sedimentary. The deepest foundation rock level is encountered at EL 972.0m in the riverbed.

The HRT is expected to encounter bedrock comprising granodiorite gneiss and biotite gneiss with occasional silica and pegmatite veins.

The proposed powerhouse complex is located within the hill between Tangon and Dri rivers near their confluence. The rock mainly comprises of granodiorite, diorite, calcareous quartzite, biotite gneiss with pegmatite veins; minor shear seams are present occasionally. Bedrock is traversed by four prominent sets of discontinuities.

2.10 Seismicity of the Project Area

The project area lies in the Seismic Zone V as per Seismic Zoning Map of India as incorporated in Indian Standards. The zone is broadly associated with a seismic intensity of IX on Modified Mercalli Scale (MM scale).

State Remote Sensing Application Centre – Itanagar, on the basis of satellite imagery interpretation have traced out a number of lineaments within the vicinity of project area.

Site specific seismic studies for the project have been carried out by IIT, Roorkee. The maximum credible earthquake (MCE) that can occur in the area has been estimated to be of magnitude 8.5 occurring along the Lohit thrust.

2.11 Environmental Aspects

A detailed Environment Impact Assessment (EIA) study as per Terms of Reference approved by Ministry of Environment and Forest (MoEF), Government of India has been conducted for studying different effects of the construction of dam on physical, biological and social environments and based on the recommendations, various Environmental Management Plans (EMPs) have been formulated.

The submergence areas at FRL is 83.66 Ha along Dri and 36.50 Ha along Tangon river.

Dibang Valley district where the project is located is entirely hilly and covered mostly by forests which are almost 52% of the total geographical area of the valley. The Tangon valley is characterised by dense Tropical Evergreen, Tropical Semi-evergreen and Sub-tropical forests at lower elevations and Pine, Temperate Broadleaved, Temperate Conifer and Alpine Forests at higher elevations.

The project area harbours large number of plant species which include Angiosperms, Gymnosperms, Pteridophytes, Lichens and Bryophytes. Most of the project area is covered with dense forests, which serve as an excellent habitat for various faunal members. The water quality of Dri and Tangon rivers is found to be excellent.

Among the fish, Snow Trout (Schizothorax richardsonii Family: Cyprinidae) and Glyptothorax pectinopterus (Family: Sisoridae) commonly known as River cat are frequently found in the tributaries of Tangon and Dri rivers. Barilius tileo, Megarasbora elanga and Lepidocephalichthys annandalei have also been reported from the Dibang river. The project study area comes under 4 circles, i.e. Etalin, Anini, Karonli and Anelin, with 40 census villages with a total population of 2213 belonging to 442 households. The study area is dominated by the Idu Mishmi tribe. Farming is the main occupation in the area and a few habitants are in Government and private jobs. Jhum cultivation is the main occupation of the farmers in area and it has been practiced since long. Majority of people in study area are dependent on this field of agriculture for their livelihood.

Total land requirement of the project is 1160.73 Ha (apart from 25 Ha notional area for underground (HRT) works. Total human population likely to be affected by the acquisition of land is 1146 Ha.

SALIENT FEATURES

(As per approved DPR)

District and State
 Dibang Valley District, Arunachal
 Pradesh
 Dam Complex & Water Conductor – Dri Limb

Location

Α.

- Coordinates
 - o
 Dam Site
 28° 42' 24"N, 95° 51' 52"E
 - Powerhouse 28° 36' 40"N, 95° 51' 51"E

Hydrology

•	Catchment Area	3685 sq km
•	Design Flood (PMF)	11,811m ³ /s
•	Glacial Lake Outburst Flood (GLOF)	1,170m ³ /s
•	River Diversion Flood	4,805m ³ /s
•	Ecological release	30.64m ³ /s

Reservoir

•	Full Reservoir Level (FRL)	El 1045m
•	Minimum Draw Down Level (MDDL)	El 1039m
•	Gross Storage at FRL	21.97 MCM
•	Gross Storage at MDDL	17.37 MCM
•	Live Storage	4.6 MCM
•	Submergence Area	83.32 Ha

Diversion Tunnels

•	Number	3 on Right bank & 1 on Left bank
•	Diameter	10.9m Circular shape
•	Inlet Invert / Outlet Invert	El 975.0 m / El 964.0m

		•
		•

-

Coffer Dam (Downstream)

Length at top

EHEPCL Etalin Hydro Electric Power Project (3097 MW)

Number and size of Gates in each

Hoist Arrangement and Capacity

Average river bed elevation

Length

Slopes

tunnel

Coffer Dam (Upstream)

Top level

Top width

Туре

•

•

•	Туре	Random fill with downstream
		sealing layers
•	Top level	El 975m
•	Average river bed elevation	EI 966m
•	Top width	5.0m
•	Length at top	70m
•	Upstream / downstream slope	1 in 1.5

Gravity Dam

•	Average river bed level	around 968m
•	Top of Dam	El 1047m
•	Length at top	213.7m
•	Foundation level (Deepest)	El 945.5m
•	Height above deepest foundation	101.5m
•	Number of Blocks	14

Pre Qualification Document

338m, 461m, 594m & 692m

and 1 in 62.92,

Drum Hoist

993m

973m

6.5m

140m

1 in 30.73, 1 in 41.91, 1 in 53.96

2 Nos, 4.45m (W) x 10.9m (H)

Concrete face with plum core

110MT, Electrically operated Rope

Lower Spillway

•	Number	7
•	Crest elevation	El 990m
•	Gate Type and Size	Radial gates; 6.1m (W) x 12.6m (H)
•	Hoist Type and Capacity	Twin Hydraulic cylinders, 2x175 MT
•	Stop Log Gates	1 No., 7 units, 6.1m (W) x 2.585m
		(H)
•	Hoist Type and Capacity	Gantry Crane, 35 MT
Energ	gy Dissipation Arrangement	
•	Туре	Trajectory Bucket
•	Bucket radius	49.0 m
•	Lip angle	30°
•	Bucket Invert level	El. 973.0m
Auxil	iary Spillways	
•	Number	2
•	Crest elevation	El 1041m
•	Size (including free board of 200mm)	5.0 x 4.2m
•	No. of Gates	3 (2 Service & 1 Emergency)
•	Hoist Type and Capacity	Gantry Crane operating Stoplog
		units
Intak	e	
•	Number	2
•	Invert elevation	El 1021m
•	Gate opening size	7.0 x 7.5
•	Total width of trash rack arrangement	49m
•	Length of trash rack arrangement	16.24m
•	Length of inlet tunnel (including	41.1m
	transition)	



HEPCL Eta	alin Hydro	Electric	Power	Project	(3097	MW)
-----------	------------	----------	-------	---------	-------	-----

•	Number of Gates	2 – Service Gate
		2 – Emergency Gate (Bulk Head)
•	Hoist Arrangement and Capacity	Rope Drum Hoist, 45 MT for bulk
		head Rope Drum Hoist, 80 MT for
		Intake Gate

Headrace Tunnel

•	Number	1
•	Diameter & Shape	11.3m Circular shape
•	Length	10722m
•	Slope	1 in 227.16
•	Design discharge	480.3 m ³ /s
•	Velocity	4.79m/s
•	Number of intermediate adits	4
•	Length of intermediate Adits	301, 740, 355 and 267 m

Surge Shaft

•	Number and type	1, Restricted orifice type
•	Diameter	26.0m
•	Orifice Dia	5.5m
•	Height	132m
•	HRT invert at Surge shaft	El 970.0m
•	Top of Surge shaft	1102m
•	Maximum surge level	El 1100.5m
•	Minimum surge level	El 990.9m
•	Length of Surge shaft bottom tunnel (including transitions)	51 m

Pressure Shaft

•	Number	3
•	Diameter	5.6m

- Length
 - Design discharge
 - Steel Liner

Unit Pressure Shaft

•	Number	6
•	Diameter	4.0m
•	Length	512m each
•	Height of vertical drop	195 and 182m
•	Design discharge	80.05 m³/s
•	Steel Liner	22 to 40mm, ASTM 537 Class II
		40 to 44mm, ASTM 517 Grade F
•	Intermediate Adit level & length	El 775.0m; 313m

Butterfly Valve (BFV) Chamber

•	Dimension	131m (L) x 10m (W) x 20m (H)
•	Number of BF Valves	6 Nos
•	BFV diameter	4.0m
•	BFV Centerline elevation	El 972.0m
•	Floor Invert elevation	El 968.0m

Draft Tube

•	Invert level	El 578.47m
•	Size (Start / End)	1 No. – 11.53m (W) x 3.04m (H) /
		2 No 6.5m (W) x 5.5m (H)
•	Length	22.82m
•	Slope	1 in 10

Draft Tube Tunnel

•	Numbers	6
•	Size and type	D-Shape, 6.6m

49.2, 26.6, 49.2m 160.1 m³/s each 28mm, ASTM 537 Class II

5		
EHEPCL Etalin	Hydro Electric Power Project (3097 MW)	Pre Qualification Document
•	Length (including transition)	99m
•	Slope	1 in 12
Dow	nstream Surge Chamber	
•	Dimension	165 (L) x 13 (W) x 46 (H)
•	Invert level	El 589.0m
•	Gate operation level	El 621.0m
•	Maximum Surge level	EL 619.7m
•	Minimum Surge level	EL 597.4m
•	Draft Tube Gate – Number and Size	6, 6.2 x 6.2m
•	Hoist Arrangement and Capacity	Rope Drum Hoist, 40 MT
Tailr	ace Tunnel	
Link	TRT(s)	
•	Number	3 / 1
•	Diameter	6.6m / 9.5m Modified Horse shoe
•	Length	85m, 60m, 86m / 52m
•	Invert at downstream surge chamber	EI 589.0m
Main	TRT	
•	Number	1
•	Diameter	11.3m circular shape
•	Length (including transition)	555m
•	Invert level (Start / End)	El 589.83 m / El 595.18 m
•	Slope	1 in 102
TRT	Downstream Transition	
•	Size - Start / End	11.3m D-shape /
		$11.3(w) \times 8.0$ (b) D-shape

Size - Start / EndTrisin D-shape /
11.3(w) x 8.0 (h) D-shapeLength50mBottom slope1 in 8

•

•

TRT Outfall

•	Invert level	El 601.4m
•	Transition – size	1 No - 11.3(w) x 8.0 (h) D-shape to
		3 No – 6.0(w) x 8.0 (h) Rectangle
•	Transition – length	9m
•	Minimum TWL	El 603.0m
•	Normal TWL	El 605.6m
•	Maximum TWL	El 613.3m
•	TRT Outfall Gates	3 Nos, 6.0m (W) x 8.0m (H)
•	Gate Operating platform	El 615.0 m
•	Hoist Arrangement and Capacity	Rope Drum Hoist, 45 MT

B. Dam Complex & Water Conductor – Tangon Limb

Location

•	Coc	ordinates		
	0	Dam Site	28°39'18"N,	96°00'07"E

• Powerhouse 28°36'40N, 95°51'51" E

Hydrology

•	Catchment Area	2573 sq km
•	Design Flood (PMF)	10,218 m³/s
•	River Diversion Flood	3,670 m³/s
•	Glacial Lake Induced Flood (GLOF)	2143 m ³ /s
•	Ecological release	19.52 m³/s

Reservoir

•	Full Reservoir Level (FRL)	El 1050m
•	Minimum Draw Down Level (MDDL)	El 1040m
•	Gross Storage at FRL	6.15 MCM
•	Gross Storage at MDDL	3.21 MCM



- Live Storage 2.94 MCM
 Submergence Area 36.12 Ha

Diversion Tunnel

•	Number	3 (on Left bank)
•	Diameter	11.5m Circular shape
•	Inlet Invert / Outlet Invert	El 1010.0 m / El 1002.0m
•	Length	368m, 490m and 631m
•	Slopes	1 in 46.05, 1 in 61.27, 1 in 78.87
•	Number and size of Gates in each tunnel	2 nos, 5.0m (W) x 11.5m (H)
•	Hoist Arrangement and Capacity	90 MT, Electrically operated Rope
		Drum Hoist

Coffer Dam (Upstream)

•	Туре	Concrete face with plum core
•	Top level	El 1028.5m
•	Average river bed elevation	El 1006m
•	Top width	6.5m
•	Length at top	93m
•	Upstream / downstream slope	Vertical; 1 in 0.9 Stepped
Coffer Dam (Downstream)		
•	Туре	Random fill with downstream
		sealing layers
•	Top level	EI 1010m
•	Average river bed elevation	El 1001m
•	Top width	5.0m
•	Length at top	75m
•	Upstream / downstream slope	1 in 1.5

Gravity Dam

•	Average river bed level	El 1003m
---	-------------------------	----------



•	Top of dam	El 1052m
•	Length at top	184.1m
•	Foundation level (Deepest)	El 972m
•	Height above deepest foundation	80m
•	Number of blocks	12
Lowe	r Spillway	
•	Number	6
•	Crest elevation	El 1018m
•	Gate Type and Size	Radial gates; 7.9m (W) x 13.37m
		(H)
•	Hoist Type and Capacity	Twin Hydraulic cylinders,
		2 x 150 MT
•	Stop Log Gates	1 No., 8 units, 7.9m (W) x 2.44m
		(H)
•	Hoist Type and Capacity	Gantry Crane, 35 MT

Auxiliary Spillway

•	Number	1
•	Crest elevation	El 1046m
•	Size (including free board of 200mm)	5.0 x 4.2m
•	Hoist Type and Capacity	Gantry Crane operating Stoplog
		units

Energy Dissipation Arrangement

•	Туре	Trajectory Bucket
•	Bucket radius	30.0 m
•	Lip angle	30°
•	Bucket Invert level	EL 1001.5 m

Intake

•	Number	3
•	Invert elevation	El 1027.5m



EHEPCL Etalin Hydro Electric Power Project (3097 MW)

•	Gate opening size	6.0 (w) x 5.75 (H)
•	Total width of trash rack arrangement	74.0m
•	Diameter of Inlet tunnel	6.0m Modified horse shoe
•	Length of inlet tunnel	925m, 851m & 777m
•	Number of Gates	3 – Service Gate
		3 – Emergency Gate
•	Hoist Arrangement and Capacity	Rope Drum Hoist, 30 MT for
		Emergency Gate; Rope Drum
		Hoist 55 MT for Intake Gate

Desilting Basin

•	Number and Type	3, Underground Duffore type
•	Size	18.5m (W) x 26.5m (H)
•	Length	350m
•	Particle size removal	0.2mm
•	Design discharge per basin	128.08 m ³ /s
•	Outlet gate, Number and size	3 Nos, 4.5m (W) x 5.5m (H)
•	Hoist arrangement and capacity	Rope Drum Hoist, 45 MT
•	Design discharge per flushing duct	21.34 m³/s
•	Flushing duct size (upto SFT Gate	3 Nos - 2.0m (W) x 2.7m (H)
	chamber)	
•	Flushing duct size (SFT Gate chamber	3 Nos - 2.0m (W) x 3.55m (H)
	to Main SFT)	
•	Silt Flushing Tunnel (SFT) size	5.0m (W) x 5.7m (H)
•	Length of flushing tunnel	515m
•	Outlet level of flushing tunnel	El 999.55m
•	Flushing Duct Gate, Number & Size	6 Nos, 2.0m (W) X 2.7m (H) (2
		Gates in Each Tunnel)
•	Gate Hoist arrangement and capacity	Hydraulic Hoist, 190 MT

Headrace Tunnel

•	Number	1
•	Diameter & Shape	9.7m Circular shape
•	Length	13045m
•	Slope	1 in 235.13
•	Design discharge	320.2 m ³ /s
•	Velocity	4.34m/s
•	Number of intermediate adits	5
•	Length of Adits	555, 370, 530, 417 & 366m

Surge Shaft

•	Number and type	1, Restricted orifice type
•	Diameter	21.0m
•	Orifice diameter	4.25m
•	Height	137m
•	HRT invert at Surge shaft	El 970.0m
•	Top of Surge shaft	El 1107.0m
•	Maximum surge level	El 1104.9m
•	Minimum surge level	El 984.0m
•	Length of Surge shaft bottom tunnel (including transitions)	46 m

Pressure Shaft

•	Number	2
•	Diameter	5.6m
•	Length	46m and 46m
•	Design discharge	160.1 m ³ /s each
•	Steel Liner	28mm, ASTM 537 Class II

Unit Pressure Shaft

•				
•	Number	4		
•	Diameter	4.0m		
•	Length	512m each		
•	Height of vertical drop	377m		
•	Design discharge	80.05 m³/s		
•	Steel Liner	25 to 40mm, ASTM 537 Class II		
		40 to 46mm, ASTM 517 Grade F		
•	Intermediate Adit (Level, Length)	El 775m, 422m		
Butterfly Valve (BFV) Chamber				
•	Dimension	85.6 (L) x 10 (W) x 20 (H)		
٠	No. of BF Valves	4 Nos		
•	BFV diameter	4.0m		
•	BFV Centerline elevation	EI 972.0m		
•	Floor Invert elevation	EI 968.0m		
_				
Dowr	Downstream Surge Chamber			
•	Dimension	110(L) x 13 (W) x 46 (H)		
٠	Invert level	El 589.0m		
•	Gate operation platform level	El 621.0m		
•	Maximum Surge level	EL 619.6m		
	Minimum Ourse laurel			

- Minimum Surge level EL 597.6m
- Draft Tube Gate Number and Size 4 Nos, 6.2m x 6.2m
- Hoist Arrangement and Capacity

Tail Race Tunnel (TRT)

Link TRT(s)

noe
ł

Rope Drum Hoist, 40T

Main TRT

•

Þ	Number	1
Þ	Diameter	9.5m circular shape
•	Length (including transitions)	544m
•	Invert level (Start / End)	El 589.83 m / El 595.18 m
•	Slope	1 in 99.45

TRT Downstream Transition

•	Size - Start / End	9.5 m D-shape /
		9.5(w) x 8.0 (h) D-shape
•	Length	50m
•	Bottom slope	1 in 8

TRT Outfall

•	Invert at Outfall gate	El 601.4m
•	Transition – size	1 No – 9.5(W) x 8.0 (H) D-shape to
		2 No – 6.0(W) x 8.0 (H) Rectangle
•	Transition – length	9m
•	Minimum TWL	El 603.0m
•	Normal TWL	El 605.6m
•	Maximum TWL	El 613.3m

- Gate Operating Platform El 615.0m •
- **TRT Outfall Gates** 2 Nos, 6.0m (W) x 8.0m (H) • Rope Drum Hoist, 45 MT
- Hoist Arrangement and Capacity •

C. **Powerhouse Complex**

Underground Powerhouse

•	Dimensions	352(L) x 23.5(W) x 59.73 (H)
•	Installed Capacity	3070 MW

		Dri Limb	Tangon Limb
•	Number of Units	6 x 307 MW	4 x 307 MW
•	Turbine centerline elevation	El 595.0m	El 595.0m
•	Maximum gross head	447.0m	442.0m
•	Maximum net head	446.9m	441.9m
•	Minimum net head	413.40m	415.90m
•	Rated Net Head	420.00m	420.00m
•	Service bay level	El 610.0m	El 610.0m

Main Access Tunnel (MAT)

•	Size and type	D-Shape, 8.0m (W) x 8.0m (H)
•	Length (Dri / Tangon Limb)	474m / 779m

Transformer Hall

.) x 16.5m (w) x 24.8m
1
1
1

Draft Tube Tunnel

•	Diameter	6.2m, D-shape
•	Length	98.5m

Turbine

•	Numbers & Type	10 Nos, Vertical Axis Francis
•	Rated Turbine Output	311.68 MW
•	Rated head	420.0m
•	Speed	250 rpm
•	Rate discharge	80.05 m ³ /s

Generator

•	Number & Type	10 Nos, Semi Umbrella Type
•	Output	341.11 MVA
•	Nominal speed	250 rpm
•	Voltage/Frequency	17.5 kV, 50 Hz
•	Power factor	0.9

Transformer

•	Туре	ODWF
•	Rating	17.5 kV, 400/√3 kV, 125 MVA
•	Phase	Single

Switchyard

•	Туре	Gas Insulated Switchyard (GIS)
•	Location	Above transformer hall

Pothead Yard

•	Size	234m (L) x 60m (W) and 120m (L)
		x 45m (W)
•	Bench Elevation	El 725m
•	Nominal Voltage Class	400kV

Power Benefits

•	50% Dependable Energy	13, 694.3 MU
•	90% Dependable Energy	12, 846.8 MU
•	Design Energy (@ 95% Plant	12, 766.8 MU
	availability)	



Dri Dam-toe Powerhouse D. **Operating Levels** El. 1045m Full Reservoir Level El. 1039m Minimum Draw Down Level Intake Structure Number of Intake 1 4 Block Number • Nearest Abutment Left • El. 1030m Invert level of intake • 17.00m (H) x 6.0m (W) Size of Trash Rack Opening • Size of Gate 4.675m (H) x 2.8m (W) • Rope Drum Hoist Capacity 18T Hoist Capacity $30.64 \text{ m}^3/\text{s}$ **Design Discharge** • Penstock 1 No, 2.8m Number and Diameter Thickness of Liner 10mm ASTM A537 CI-2 Type of Steel • 108.6m Length of Penstock $30.64 \text{ m}^3/\text{s}$ **Design Discharge through Penstock Surface Powerhouse** 20m (L) x 20m (W) x 40.7m (H) Dimensions • **Installed Capacity** 19.6 MW • 1 x 19.6 MW Number of Units •

- Elevation of Turbine Runner Center Line 964.8m
 Design Discharge 30.64 m³/s
 Maximum Gross Head 77.8m
- Min. Gross Head
 71.0m

EHEPCL Etalin Hydro Electric Power Project (3097 MW)	Pre Qualification Document
• EOT Crane capacity (Powerhouse)	80 MT
-	
Turbine	1 Nos Vortical Avia Francia
Number and Turbine Type	1 Nos, Vertical Axis Francis
Turbine Rated Output	20 MW
Rated Head	72.5m
Rated Speed	300 rpm
Generator	
Number & Type	1 Nos, Suspended Type
Rated Capacity	21.8 MVA
Generation voltage	11 kV
Power factor	0.9
Transformer	
• Туре	ONAN
Rating	11/66 kV, 24 MVA
Phase	3 –phase
Cwitchwood	
Switchyard	70 5 11/
Max. voltage	72.5 kV
Rated Voltage Class	66 kV
Rated Continuous Current	191 A
Draft Tube Gate	
Type of Gate	Vertical Lift Slide Type
Gate Size	5.5m (W) x 3.1m (H)
Hoist Type	Rope drum hoist, Capacity 15T

Tailrace Duct

•	Length	39.7m
•	Duct shape	Rectangular
•	Duct size	5.5m (W) x 3.5m (H)
•	Outlet sill elevation	El. 965.8m
•	Normal Tailwater Level	968.0m
•	Maximum Tailwater Level	980.7m
•	Minimum Tailwater Level	967.2m
Ρο	wer Benefits	
•	90% Dependable Energy	172 MU
•	Design Energy (@ 95% Plant availability)	163 MU
	gon Dam-toe Powerhouse erating Levels	
	-	El. 1050m
	erating Levels	El. 1050m El. 1040m
Ope • •	erating Levels Full Reservoir Level	
Ope • •	erating Levels Full Reservoir Level Minimum Draw Down Level	
Ope • •	erating Levels Full Reservoir Level Minimum Draw Down Level	El. 1040m
Ope • •	erating Levels Full Reservoir Level Minimum Draw Down Level New Structure Number of Intake	EI. 1040m 1
Ope • •	erating Levels Full Reservoir Level Minimum Draw Down Level Number of Intake Block Number	El. 1040m 1 2
Ope • •	erating Levels Full Reservoir Level Minimum Draw Down Level Net Structure Number of Intake Block Number Nearest Abutment	El. 1040m 1 2 Left
Ope • •	Full Reservoir Level Minimum Draw Down Level Me Structure Number of Intake Block Number Nearest Abutment Invert level of intake,	El. 1040m 1 2 Left El. 1034m

Е.



Penstock

•	Number and Diameter	1 No, 2.4m
•	Thickness of Liner	10mm
•	Type of Steel	ASTM A537 CI-2

Length of Penstock 68.50m
 Design Discharge through Penstock 19.52 m³/s

Surface Powerhouse

•	Dimensions	19m (W) x 32m (L) x 36.35m
		(H)
•	Installed Capacity	7.4 MW
•	Number of Units	1 x 7.4 MW
•	Elevation of Turbine Runner Center Line	998.3m
•	Design Discharge	19.52 m³/s
•	Maximum Gross Head	49.0m
•	Min. Gross Head	38.5m
•	EOT Crane capacity (Powerhouse)	32 MT

Turbine

•	Number and Turbine Type	1 Nos, Vertical Axis Francis
•	Turbine Rated Output	7.55 MW
•	Rated Head	43m
•	Rated Speed	375 rpm

Generator

•	Number & Type	1 Nos, Suspended Type
•	Rated Capacity	8.22 MVA
•	Voltage/Frequency	11 kV
•	Power factor	0.9

Transformer

•	Туре	ONAN
•	Rating	11/66 kV, 9MVA
•	Phase	3 –phase
Swit	chyard	
•	Max. voltage	72.5 kV
•	Rated Voltage Class	66 kV

Rated Continuous Current
 72 A

Draft Tube Gate

•	Type of Gate	Vertical Lift Slide Type
•	Gate Size	4.0m (W) x 2.5m (H)
•	Hoist Type	Rope drum hoist Capacity
		10T

Tailrace Duct

•	Length	27.9m
•	Duct Shape and Size	Rectangular, 4m (W) x 3m
		(H)
•	Outlet sill elevation	El. 999.85m
•	Normal Tailwater Level	El. 1001.5m
•	Maximum Tailwater Level	El. 1013.5m
•	Minimum Tailwater Level	El. 1001.0m
Power Benefits		

•	90% Dependable Energy	65 MU
•	Design Energy (@ 95% Plant availability)	62 MU



DRAWINGS

DRAWING NO.	TITLE
	CIVIL DRAWINGS
	LAYOUTS
PLATE-1	PROJECT LOCATION - PLAN
PLATE-2	PROJECT LAYOUT - PLAN
PLATE-3	DRI LIMB: HEADWORKS LAYOUT - PLAN
PLATE-4	TANGON LIMB: HEADWORKS LAYOUT - PLAN
PLATE-5	TANGON LIMB: DESILTING BASIN LAYOUT - PLAN
PLATE-6	POWER HOUSE : LAYOUT - PLAN
PLATE-7	DRI LIMB: WATER CONDUCTOR - LONGITUDINAL SECTION (SHEET 1 OF 2)
PLATE-8	DRI LIMB: WATER CONDUCTOR - LONGITUDINAL SECTION (SHEET 2 OF 2)
PLATE-9	TANGON LIMB: WATER CONDUCTOR - LONGITUDINAL SECTION (SHEET 1 OF 3)
PLATE-10	TANGON LIMB: WATER CONDUCTOR - LONGITUDINAL SECTION (SHEET 2 OF 3)
PLATE-11	TANGON LIMB: WATER CONDUCTOR - LONGITUDINAL SECTION (SHEET 3 OF 3)



Pre Qualification Document

Appendix-B PRE-QUALIFICATION FORMS

[Letterhead paper of the Applicant, or lead Partner responsible for a Joint Venture]

LETTER OF APPLICATION

Date:

Etalin Hydro Electric Power Company Ltd. (EHEPCL).

.....

Sirs,

- - ETALIN/Package-5: EPC execution of 11.4 km length of HRT (Tangon limb) and all related Hydro-mechanical (HM) works including associated Adits, roads and bridges of the project covered under the package.
- 2 Attached to this letter are copies of original documents defining:
 - A. the Applicant's legal status;
 - B. the principal place of business and registered office address; and
 - C. the place and date of incorporation.
- 3 You and your representatives are hereby authorized to conduct any inquiry or investigations to verify the statements, documents, and information submitted in connection with this application, and to seek clarification from our bankers and clients regarding any financial and technical aspects. This Letter of Application will also serve as authorization to any individual or authorized representative of any institution referred to in the supporting information, to provide such information deemed necessary and requested by yourselves to verify statements and information

^{*&}lt;sup>1</sup> In case of Joint Venture, list all partners of the Joint Venture.



provided in this application, or with regard to the resources, experience, and competence of the Applicant.

- 4 You and your representatives may contact the person(s) indicated in the Application Form-1 for further information. The undersigned is (are) fully authorised to act on behalf of the Applicant.
- 5 This application is made in the full understanding that:
 - A. Any information submitted with this pre-qualification can be verified by you at any time or any stage of the tendering process;
 - B. You without assigning any reasons thereof reserve the right to:
 - i. amend the scope of works to be tendered; and
 - ii. reject or accept any Application, and
 - iii. cancel the Pre-qualification process, and/or reject any/all Applications.
 - C. You and your personnel and agencies shall not be liable for any such actions at Clause 5A and B above and shall be under no obligation to inform the Applicant of the grounds for them.
 - D. Mere filing of this Application for pre-qualification does not create any legal right in our favour for allocation of final work contract to us. We have gone through all the terms & conditions of the Pre-qualification document and undertake to be abiding by the same. This Application shall be construed and interpreted in accordance with Indian Laws only. The Courts in New Delhi (India) shall have sole and exclusive jurisdiction on all the matters/dispute between the parties. Any dispute arising under this Application shall be referred to arbitration in accordance with Arbitration and Conciliation Act, 1996. Venue of arbitration shall be Delhi. The decision of the arbitrator shall be final and binding upon the Parties. The language of arbitration shall be English.

APPLICANTS WHO ARE NOT JOINT VENTURES SHOULD DELETE PARAS 6 AND 7 AND APPLICANTS WHO DO NOT WISH TO ASSOCIATE A SUB-CONTRACTOR SHOULD DELETE PARA 8.

6 Appended to this application, we give details of the participation of each party, including the responsibilities for execution of the contract.




- 7 We confirm that in the event of our bidding for the Project, the Bid as well as any resulting contract will be legally binding on all Partners, jointly and severally.
- 8 We also confirm that we shall be submitting the Joint Deed of Undertaking with our Sub-Contractor(s) at the time of submission of Techno-commercial bid.
- 9 The undersigned declare that the statements made and the information provided in the duly completed application are complete, true, and correct in every detail.

Signature	Signature	Signature
Name	Name	Name
For and on behalf of	For and on behalf of	For and on behalf of
(Name of Applicant or Lead Partner of a Joint Venture)	(Name of Partner-1 JV)	(Name of Partner-2 JV)

Notes:

a. Certified copy(ies) of the Power of attorney(ies) for signatory(ies) should be attached to this letter.

b. Words indicated in italics in this letter form should be omitted in the Applicant's letter.



Pre Qualification Document

APPLICATION FORM - 1

PAGE ____ OF ____ PAGES

GENERAL INFORMATION

All individual firms (including sub-contractor) and each Partner of a Joint Venture applying for prequalification are requested to complete the information in this form.

The Applicant may propose sub-contractor(s) as per the Instructions.

1.	Name of firm	<i>In</i> case of Joint Venture:	() Lead Partner() Partner() Sub-Contractor	
2.	Head office address	Country:		
3.	Telephone Fax Email	Contact Person(s) Name Title/Position		
4.	Place of incorporation/ registration Date			
5.	Legal status of firm	Field of specialty in	business	
6.	Nationality of majority of owners or share-holders	Number of management executives		
			Persons	
	Number of present permanent employees:	(unit: persons)		
7.	Name of Country Home country Overseas branch 1 Overseas branch 2 All other branches	-	Other Non- gineers Engineers	
8.	Quality assurance system in head office	Certified by:		
9.	Office/Agent or representative in India Name Address	(if exists) Fax & Email		
	Telephone			

Date: _____

Authorized Signatory_____

Pre Qualification Document

APPLICATION FORM - 2

PAGE ____ OF ____ PAGES

SOLE APPLICANT /JOINT VENTURE RECORD

Name of Company (Sole Applicant) or Partner of a Joint Venture

Use a separate sheet for each Partner of a Joint Venture

Financial Data

FISCAL YEAR	CONSTRUCTION TURNOVER (Currency)/Eq. US\$	PROFITABILITY (Currency)/Eq. US\$	NETWORTH (Currency)/Eq. US\$	WORKING CAPITAL (Currency)/ Eq.US \$
1.				
2.				
3.				
4.				
5.				

Date: _____ Authorized Signatory_____

Note: For conversion to US\$, the exchange rate at the end of the respective accounting year shall be considered.

APPLICATION FORM – 2A

PAGE ____ OF ____ PAGES

JOINT VENTURE SUMMARY

In case of Joint Venture, this form is requested to be filled and attached to Form 2

1. Members of Joint Venture

Names of all Pa	artners of a Joint Venture	Proposed Participation Share (%) *	Proposed Scope of Work
1. Lead Partner			
2. Partner-1			
3. Partner-2			

* Indicate participation in terms of responsibility in respect of planning, designing, deployment of key personnel and execution of the works of the lead partner of the Joint Venture and of each of the Joint Venture partners.

2 Summary of Financial Data

Total value of annual turnover, in terms of work billed to clients, in US\$ equivalent converted at the rate of exchange at the end of the period reported:

		Annual Turnover/Net Worth/Profitability (US\$ equivalent) and Working Capital – Summary				
Partner	Form 2 Page no.	DD.MM.YY TO DD.MM.YY	DD.MM. YY TO DD.MM. YY	DD.MM.Y Y TO DD.MM.Y Y	DD.MM. YY TO DD.MM. YY	DD.MM.Y Y TO DD.MM.Y Y
1. Lead Partner						
2. Partner-1						
3.Partner-2						
Total						

(Separate tables for summarizing Turnover, Networth, Profitability and Working Capital may be generated)

Date: _____

Signature by Lead Partner

Signature Partner-2 Signature Partner-3

Annex-1 to Form 2A

FORM OF UNDERTAKING BY EACH PARTNER OF JOINT VENTURE

To,

Etalin Hydro Electric Power Company Ltd.,

Sir,

Pre-gualification under International Competitive Bidding vide PQ Notice Sub: No..... dated.....issued by Etalin Hydro Electric Power Company Ltd. ("EHEPCL").

With reference to the above, , a Company incorporated under the laws of on date -----and having its registered office at..... has submitted its application for qualification for the said Pre-qualification. We have expressed our intention to form an unincorporated Joint Venture/ consortium with as the Lead Partner/Other Partner for execution of EPC Contract ("CONTRACT") for Civil works ETALIN/Package-5 for Etalin Hydroelectric Project of 3097 MW capacity located in Dibang Valley District in the State of Arunachal Pradesh, India. Our proposed Scope of Work shall be as mentioned herein below:

If we are pre-qualified along with _____ as the Lead Partner/Other Partner, we hereby undertake to form an unincorporated Joint Venture along with the lead partner and submit our bid for the contract for performing our Scope of Work as defined above. Further if the Contract is awarded to the unincorporated Joint Venture, we undertake to enter in to appropriate Contract along with the lead Partner with EHEPCL and perform the said Contract.

Further, we understand and undertake that our joint venture configuration shall meet the requirements stipulated in the format attached herein.

Thanking You,

Yours faithfully,

For

Authorized Signatory

Note: To be submitted by each of the Partner on company letter head with a copy of Power of Attorney.

Annex-2 to Application Form 2A

FORM OF JOINT VENTURE AGREEMENT

(This format is for information and to be submitted along with the Bid)

(To be executed on Non Judicial stamp paper of appropriate value as applicable in India)

This Joint Venture Agreement made and entered into on this ------ day of -----, 20...

BY AND BETWEEN

AND

AND



All and/or each of them hereinafter referred to as "the Parties" or "The Lead Partner or Partner-1 or Partner-2" as the case may be.

WITNESSETH:

WHEREAS Etalin Hydro Electric Power Company Ltd. (EHEPCL), a Company incorporated under the Companies Act, 1956 having its Registered Office at, India, (hereinafter called the "Owner" which expression shall include its successors, executors and permitted assigns) has solicited bids from parties pre-qualified on the basis of Global Invitation for Pre-qualification vide PQ Notice No. ------- dated -------- for the execution of(*Etalin/Package-5: EPC execution of 11.4 km length of HRT (Tangon Limb) and all related Hydro Mechanical (HM) works including associated Adits, roads and bridges of the project covered under the package for Etalin Hydroelectric Project of 3097 MW capacity located in Dibang Valley district in the State of Arunachal Pradesh, India (hereinafter referred to as "the Works)*and the above Parties are one of the pre-qualified parties.

(* strike out whichever is not applicable)

WHEREAS the Parties are interested in jointly preparing and submitting a Bid for ETALIN/Package-5 of the Project as an unincorporated Joint venture.

Article 1.0 PURPOSE OF THIS AGREEMENT

- 1.1 The purpose of this Agreement is to define the principles of collaboration among the Parties to:
 - Prepare and submit Bid to the Owner for the *Etalin/Package-5: EPC* execution of 11.4 km length (Tangon limb) consisting of HRT(Tangon Limb) and all related Hydro-Mechanical (HM) works including associated Adits, roads and bridges of the project covered under the package for Etalin Hydroelectric Project as an unincorporated Joint Venture.
 - Negotiate and sign Contract in case of award.
 - Provide and perform the Works in accordance with the Contract.

1.2 NAME

For the purpose of participating in the Bid, the name of the Joint Venture shall be



Article 2.0 LEGAL RELATIONSHIP OF THE PARTIES

- 2.1 This Agreement shall not be construed as establishing or giving effect to any legal entity such as, but not limited to, a company, a partnership, etc. It shall relate solely towards the Owner for bid submission for *Etalin/Package-5: EPC execution of 11.4 km length of HRT (Tangon Limb), and all related Hydro-Mechanical (HM) works including associated adits, roads and bridges of the project covered under the package for Etalin Hydroelectric Project and related execution of Works to be performed pursuant to the Contract and shall not extend to any other activities.*
- 2.2 The Parties shall be jointly and severally responsible and bound towards the Owner for the performance of the Works in accordance with the terms and conditions of the Bid document and/or Contract.

Article 3.0 LEADERSHIP

------ (Name of the Lead Partner) shall act as Leader of the Joint Venture. As such, it shall act as the coordinator of the combined activities of the Parties and shall carry out the following functions:

- 3.1 To ensure the technical, commercial and administrative co-ordination between the Parties for submission of the Bid to the Owner.
- 3.2 To lead the contract negotiations with the Owner.
- 3.3 The Lead Partner is authorized to receive instructions and incur liabilities for and on behalf of any or all Parties.
- 3.4 In case of an award of Contract, act as channel of communication between the Owner and the Parties to execute the Contract

Article 4.0 SCOPE OF WORK AND SERVICE OF EACH PARTY

The Scope of Work to be performed by each Party shall be as herein below:

4.1 **Scope of Work and Service:**

The Scope of Work and service for each Party shall be as follows:



- 4.1.1 (**Name of Lead Partner**) shall be responsible for the following (Define the scope of Works):
 - •
 - •
 - _
 - •
 - •

4.1.2 (Name of Partner-1) shall be responsible for the following (Define the scope of Works):

- •
- •
- •
- •

4.1.3 (Name of Partner-2) shall be responsible for the following (Define the scope of Works):

- •
- •
- •

We all the Partners confirm that in the event of failure of any of the partner(s) to complete/fulfill its (their) responsibility, all the partners shall be jointly and severally legally responsible for the same

4.2 Participation Share of each Partner

Lead Partner	%
Partner-1	%
Partner-2	%



4.3 Capital Contribution to be made by each Party for the Works

Lead Partner	%
Partner-1	%
Partner-2	%

4.4 Financial Commitment of each Party in terms of Contract Value

Lead Partner	%
Partner-1	%
Partner-2	%

Article 5.0

All bills shall be raised in the name of ______ (Name of Joint Venture as appearing in Article 1.2 above) and the Payment shall be made in the name of the Joint Venture.

OR*

The bills will be raised by the respective Party and the payments shall be made in the name of each Party proportionate to the financial commitment of each Party as defined under Article 4.4 above.

(* strike out whichever is not applicable)

Article 6.0 SECURITIES

Securities in the form of Bank Guarantees, required under the Bid document and/or Contract shall be provided in the name of the Lead Partner of Joint Venture.

Article 7.0 LIABILITY

7.1 LIABILITY OF THE PARTIES WITH RESPECT TO CLAIMS OF THE OWNER

Each of the Parties shall be jointly and severally liable to the Owner for the Performance of the Work under the terms of the Contract.



Article 8.0 DURATION OF THE AGREEMENT

This Agreement is valid until end of Defect Liability Period of the Contract and full and final settlement of all accounts and disputes, if any, between the Parties and the Owner.


IN WITNESS WHEREOF, this agreement executed on the _____day of _____ (month) 20____ by the duly authorized representatives of the parties hereto.

FOR AND ON BEHALF OF M/S ______ (Lead Partner) Name: Seal:

FOR AND ON BEHALF OF M/S ______ (Other Partner) Name:

Seal:

Note: This form shall be initialed by all the partners (who intend to qualify as a JV) while submitting the Application and the same shall be executed and submitted with the Bid in case the parties are prequalified to Bid.



APPLICATION FORM – 3

PAGE ____ OF ____ PAGES

TECHNICAL EXPERIENCE RECORD

Name of the Company (Sole Applicant); each Partner of a Joint Venture and/or Sub-Contractor(s):

On a separate page, using the format of Form-3A, 3B, 3C and 3D, the Company (Sole Applicant); each Partner of a Joint Venture and/or Sub-Contractor(s) is requested to list all contracts of a similar nature and complexity to the contract for which the Applicant wishes to qualify. The value should be based on the currencies of the Contract(s) converted to US\$, at the date of substantial completion and present day value for current Contract(s).

The experience should include the details meeting the Technical Criteria listed under Para 3.3.1 in a chronological order.

The information in Form-3A / B to be summarised in the table form as shown below:

Name of Project (Reported on Form-3A, and 3B)	Country	Name of Contract	Contractor's role (Lead Partner of Joint Venture or otherwise)	Contract value in million US\$*	Year of start - Year of schedule completion/ actual completion	Page Reference Nos. of detailed data sheets
1.						
2.						
3.						
4.						
5.						

Summary – Experience of Similar Nature and Complexity:

Date_____

Authorized Signatory_____

- i) Exchange rate as on date of award of Contract.
 - ii) Mention exchange rate adopted.

NB: To attach detailed data sheet to substantiate experience.



APPLICATION FORM – 3A

PAGE ____ OF ____ PAGES

PLANNING, DESIGN AND ENGINEERING

(Ref: 3.3.1.1)

S.No.	Particulars of Hydroelectric Projects	Proj	ect Particu	lars	Page Reference
	where Consultancy Provided	Name and Address of Client, Location of Project etc.	Installed Capacity (MW)	Start Date- End Date	No. of data sheets
a)	Name of three (03) hydroelectric projects where the firm has provided planning, design and engineering services for a period of at least five (05) years in preceding ten (10) years				
b)	Experience in detailed design and engineering in the last fifteen (15) years of following components in a completed project:	Name of s which has l firm along completion y	been desig J with	and Project Ined by the start and	
i.	Pressure tunnels of minimum 8m finished dia.				
ii.	Appurtenant hydraulic structures associated with the tunnel				

(Indicate the page reference Nos. of the detailed data sheets for the given examples)

APPLICATION FORM – 3B

PAGE ____ OF ____ PAGES

CIVIL WORKS

(Reference 3.3.1.2)

SUMMARY OF FULFILMENT OF PREQUALIFICATION CRITERIA FOR EXPERIENCE

S.No.	PQ Criteria	Details of works in which the Applicant meets the PQ criteria	Reference (Page No.)
a)	<u>General Experience</u> Experience, as prime contractor or as a partner in a joint venture, of executing a major civil structure in a Hydropower Project for a period of at least five (5) years in preceding fifteen (15) years.		
b)	Specific Experience Experience of executing in the last twenty (20) years, the following components in ongoing/ completed project(s):		
1.	Tunnel		
(i)	Completion of a lined pressure tunnel of minimum 9m finished diameter and 5000m long.		
(ii)	Average heading/full face excavation progress of minimum 50m per month for atleast 1500 m from one tunneling face in a tunnel of minimum 9m finished diameter		
(iii)	Average Concrete lining progress of 100m per month from one tunneling face in a tunnel of minimum 9m finished diameter.		



APPLICATION FORM – 4

PAGE ____ OF ____ PAGES

CURRENT CONTRACT COMMITMENTS / WORKS IN PROGRESS

Name of the Company (Sole Applicant); Partner of a Joint Venture and/or Sub-Contractor(S)

Applicants should provide information on their current commitments on all contracts that have been awarded, or for which a letter of intent or acceptance has been received, or for ongoing works/contracts.

Name of contract	Description of works	Stipulated date of completion	Contract Value (equivalent US\$)*	Value of outstanding work (US\$ equivalent)*	Estimated completion date
1.					
2.					
3.					
4					
5					
6.					
7.					
8.					
9.					
10.					

* i) Exchange rate as on date of award of Contract.

ii) Mention exchange rate adopted.

Date _____

Authorized Signatory _____



APPLICATION FORM – 5

PAGE ____ OF ____ PAGES

FINANCIAL DATA

Name of the Company (Sole Applicant) and Partner of a Joint Venture.

Applicants, including each Partner of a Joint Venture, should provide financial information to demonstrate that they meet the requirements stated in the Instructions to Applicants. Each Applicant or Partner of a Joint Venture must fill in this form. If necessary, use separate sheets to provide complete banker information. A copy of the audited balance sheets should be attached.

Banker	Name of banker	
	Address of banker	
	Telephone	Contact name and title
	Fax/ email	


Summarize actual assets and liabilities in US \$ equivalent (at the rates of exchange current at the end of each year) for the previous five (5) years. Based upon known commitments, summarize projected assets and liabilities in US \$ equivalent for the next two years.

Financial information in US\$ equivalent	Actual : Previous five years		Projected : Next two years				
	1	2	3	4	5	1	2
1. Total assets							
2. Current assets							
3. Total liabilities							
4. Current liabilities							
5. Profits before taxes							
6. Profits after taxes							

(Attach audited financial statements for the last five years (for the individual applicant or each partner of a Joint Venture). The figures quoted must be appropriately flagged in the financial statements to identify them. Adopted exchange rates to be specified alongwith their source).Firms may submit their balance sheets certified by a CEO / CFO/ Head of Finance, and supported by copies of tax returns, if audits are not required by the laws of their countries of origin.

Date: _____

Authorized Signatory_____



APPLICATION FORM – 6

PAGE ____ OF ____ PAGES

QUALITY ASSURANCE

Name of the Company (Sole Applicant); Partner of a Joint Venture and/or Sub-contractor(s):

Applicant should provide the information on quality assurance system and a typical set up of his organisation.

- A. Description on Applicant's Quality Assurance System
- B. Organisation Chart
 - Base Office (Design office/Procurement office/Manufacturing unit, as the case may be)
 - Site
- C. Narrative Description of Organisation Chart
- D. Description of Relationship between Base Office and Site Management

Date: _____

Authorized Signatory _____

APPLICATION FORM – 7

PAGE ____ OF ____ PAGES

LETTER OF UNDERTAKING

No:

Date:....

To,

Etalin Hydro Electric Power Company Ltd. (EHEPCL)

.....

Dear Sirs,

We do hereby also confirm that we are not participating as a partner of a Joint Venture against the above Invitation to Bid.

Yours faithfully,

For & on behalf of M/s.

(Name & Address of the Sub-Contractor)

Authorised Signatory

(Office Seal)

Station:

Date:

Note: This letter of authorization should be on the letterhead of the Sub-Contractor and should be signed by a person having the Power of Attorney, copy of which shall be enclosed. The above letter shall be uniformly applicable to all Applicants proposing a sub-contractor for any of the Planning, Design & Engineering/ Civil/ HM Works. The same shall be executed and submitted along with PQ Application.

APPLICATION FORM – 7A

PAGE ____ OF ____ PAGES

PROFORMA OF JOINT UNDERTAKING BY THE SUB-CONTRACTOR AND THE EPC BIDDER/CONTRACTOR

(TO BE EXECUTED ON NON JUDICIAL STAMP PAPER OF APPROPRIATE VALUE AS APPLICABLE IN INDIA)

WHEREAS the "Owner" has invited Bids vide its Invitation No. for EPC execution of Etalin Hydroelectric Project, ETALIN/Package-5.

AND WHEREAS ITB Clause No. ..., Section ..., of ..., Vol.-... (reference of tender clause to be mentioned, when executed) forming part of the Bid Documents inter-alia stipulates that a Bidder may associate Sub-Contractor for certain component of Works in which the Bidder does not have the relevant experience provided the proposed Sub-Contractor has been prequalified for a particular component and that the Bidder alongwith its Sub-Contractor shall be jointly and severally bound and responsible for the successful performance of the component Works proposed to be executed by the Bidder alongwith its Sub-Contractor in the event the bid submitted by the Bidder is accepted by the Owner resulting in a Contract (hereinafter referred to as the "Contract").

NOW THEREFORE THIS UNDERTAKING WITNESSETH as under:

1.0 In consideration of the award of Contract by the Owner to the Bidder (hereinafter referred to as the "Contractor") we, the Sub-Contractor and the Contractor do hereby declare that we shall be jointly and severally bound to the Owner, for the successful



performance of the sub-contracted portion of Works. The details of proposed sub-contracted portion of Work and the time schedule is enclosed hereto as Annexure "A".

- 2.0 Without in any way affecting the generality and total responsibility in terms of this Deed of Undertaking, the Sub-Contractor in particular hereby agrees to deploy and depute its technical personnel, equipment, manpower and/or other resources on continual basis throughout the construction period of the proposed sub-contracted Works and to discharge the obligations of the Sub-Contractor under the Contract in accordance with the Annexure "A" hereto.
- 3.0 Notwithstanding anything contained, it is hereby clarified that the responsibility for carrying out the entire Scope of Work under the Contract shall vest with the Contractor.
- 4.0 Apart from the Contractor's Performance Guarantee, the Sub-Contractor shall furnish as security, an unconditional and irrevocable Contract Performance Guarantee from its Bank in favour of the Owner in a form acceptable to the Owner. The value of such guarantee shall be equivalent to 2.5% of value of the sub-contracted Works as identified in the Contract awarded by the Owner to the Bidder/Contractor and it shall be an additional guarantee for faithful performance/compliance of this Deed of Undertaking in terms of the Contract. The guarantee shall be unconditional, irrevocable and valid till the Completion Certificate as provided in the Contract is issued by the Owner. The Bank Guarantee amount shall be payable to the Owner on demand without any reservation or demur.
- 5.0 We, the Sub-Contractor and the Bidder/Contractor agree that this Undertaking shall be irrevocable and shall form an integral part of the Contract and further agree that this Undertaking shall continue to be enforceable till it is discharged by the Owner. It shall become operative from the Effective Date of the Contract.
- 6.0 This Deed of Undertaking shall be construed and interpreted in accordance with the laws of India and the Courts in Delhi shall have exclusive jurisdiction in all matters arising under the Undertaking. Any dispute arising under this Undertaking shall be referred to arbitration in accordance with Arbitration and Conciliation Act, 1996. Venue of arbitration shall be Delhi. The decision of the arbitrator shall be final and binding upon the Parties. The language of arbitration shall be English.



EHEPCL Etalin Hydro Electric Power Project (3097 MW)

Pre Qualification Document

IN WITNESS WHEREOF, the Sub-Contractor and the Bidder/Contractor have through their Authorised Representatives executed these presents and affixed Common seals of their respective Companies, on the day, month and year first above mentioned.

WITNESS

2.

> (Name in Block Letter) (Office Address)

.....

(Name in Block Letter)

(Office Address)

(Signature)

For Sub-Contractor Signature of Authorized (Representative)

Name Common Seal of Company

.....

For Bidder/Contractor

Signature of Authorized (Representative)

Name..... Common Seal of Company

.....

Note: The above proforma shall be uniformly applicable to all Applicants proposing a Sub-Contractor for any of the Planning, Design & Engineering/ Civil/ HM/EM Works. The same shall be initialed by the Applicant and the proposed Sub-Contractor while submitting the Application and the same shall be executed and submitted with the Bid. The bank issuing BG should be an Indian Scheduled Bank and the BG should be enforceable in India.

ANNEXURE "A" TO APPLICATION FORM 7A PAGE ____ OF ____ PAGES

DETAILS OF SUB-CONTRACT WORK

S.No.	Particulars of Sub-contract portion of work	Contract Value**	Time for Completion

(Each Sub-Contractor shall fill in the above details and attach to the Joint Undertaking)

WITNESS

1. (Signature)

(Name in Block Letter) (Office Address) For Sub-Contractor

Signature of Authorized (Representative)

Name Common Seal of Company

For Bidder/Contractor

2.(Signature)

(Name in Block Letter) (Office Address) Signature of Authorized (Representative)

Name..... Common Seal of Company

** Contract value and time of completion should be confirmed by means of an amendment to this Annexure "A" to Application Form 7A during bid submission.

APPLICATION FORM – 8

PAGE ____ OF ____ PAGES

UNDERTAKING FROM PARENT/HOLDING COMPANY

(On the letter head of Parent/Holding Company)

No:

Date:....

To, Etalin Hydro Electric Power Company Ltd.,

Sub: Pre-qualification under International Competitive Bid vide PQ Notice No..... dated.....issued by Etalin Hydro Electric Power Company Ltd. ("EHEPCL").

In case the Applicant, M/s(Name of Subsidiary company) is pre-qualified and awarded the Contract for execution of the Work, we hereby undertake to enter into an agreement with EHEPCL on the lines of the format enclosed herein before execution of the main Contract Agreement between EPC Contractor and EHEPCL.

We do hereby also confirm that we are not participating either as a sole Applicant or as a partner of a Joint Venture against the above Invitation for Prequalification.

Yours faithfully,

For & on behalf of M/s. (Name & Address of the Parent/Holding Company) (Office Seal) Station: Date:

Enclosed: Format of Parent/Holding Company Agreement

Note: This Letter of undertaking should be submitted alongwith PQ Application and should be on the letterhead of the Parent/Holding Company. It should be signed by a person competent and having the Power of Attorney to bind the Parent/Holding Company. Power of Attorney in favour of this person to do so together with the authority of its executant be enclosed with this Letter of Undertaking.

APPLICATION FORM – 8A

PAGE ____ OF ____ PAGES

PARENT/ HOLDING COMPANY AGREEMENT

WHEREAS on the Parent/Holding Company's commitment to provide full support for technical and financial requirements and be responsible and liable for successful completion of the Work of M/s(name of Subsidiary Company, hereinafter referred to as the "Subsidiary")] on the Contract being awarded to the EPC Contractor;

And whereas, in consideration of the aforesaid commitment, the Parent/Holding Company hereby enters into this agreement with the Owner for providing full support for technical and financial requirements to its Subsidiary and be responsible and liable for successful performance and completion of the woks described in the said Contract on the following terms and conditions:



NOW THEREFORE THE PARTIES HERETO HEREBY AGREE AND THIS AGREEMENT WITNESSETH AS FOLLOWS:

- 1. In this Agreement except where the context otherwise requires, the following expressions shall have the meaning hereinafter respectively assigned to them:
- 3. The Parent/Holding Company hereby agrees to ensure due and faithful performance of the obligations and liabilities by Subsidiary under the Contract/Sub-Contract (as the case may be) and remain responsible to irrevocably and unconditionally provide full technical and financial support to Subsidiary for completion of the works covered under the Contract/Sub-Contract. The provisions of Contract/Sub-Contract shall mutatis-mutandis apply to the Parent/Holding Company.
- 4. In the event of breach and/ or failure on the part of the Subsidiary to perform or fulfill any of its obligations and liabilities under the Contract/Sub-Contract, the Owner may at its discretion call upon the Parent/Holding Company and the Parent/Holding Company shall be obliged to execute and perform or cause to be executed and performed and to satisfy the obligations and liabilities of the Subsidiary under the Contract/Sub-Contract in accordance with the terms and conditions thereof.
- 5. It is agreed that the obligations undertaken by the Parent/Holding Company hereunder shall be performed by it notwithstanding any difference or dispute between the Owner and the EPC Contractor or between the EPC Contractor and the Sub-Contractor pending before any court, tribunal, arbitration or any other authority or forum.
- 6. This Agreement shall come into force and effect immediately and shall remain in force and effect till the date of expiry of the Defects Liability Period by the Owner pursuant to the Conditions of the Contract.
- 7. This Agreement shall be interpreted and be governed under the Laws of India. The Courts in Delhi shall have exclusive jurisdiction in all matters arising under the Undertaking. Any dispute arising under the Undertaking shall be referred to arbitration in accordance with Arbitration and Conciliation Act, 1996. Venue of



EHEPCL Etalin Hydro Electric Power Project (3097 MW)

Pre Qualification Document

arbitration shall be Delhi. The decision of the arbitrator shall be final and binding upon the Parties. The language of arbitration shall be English.


IN WITNESS WHEREOF THE PARTIES HERETO HAVE PUT THEIR HANDS HEREUNTO ON THE..... DAY MONTH ANDYEAR FIRST ABOVE WRITTEN AT, INDIA.

For and on behalf of the Owner (through authorized representative) For and on behalf of the Parent/ Holding Company (through duly authorized representative)

Witnesses:

Witnesses:

- 1.
- 2.
- **Note:** This agreement format shall be initialed and enclosed with the Undertaking as a token of acceptance of its terms & conditions by the Parent/Holding Company. The agreement shall be executed and submitted before signing of the EPC Contract. The Agreement will come in to force once the Contract is signed.



APPLICATION FORM – 9

PAGE ____ OF ____ PAGES

LITIGATION HISTORY

Name of the Construction Company (Sole Applicant); Partner of A Joint Venture and/or Sub -Contractor(s):

Applicant, including each of the partners of a Joint Venture, shall provide information on any history of litigation or arbitration resulting from contracts executed in the last ten years or currently under execution. A separate sheet should be used for each partner of a Joint Venture.

Year	Contract Identification	Contract Value (in Eq. US \$)	Value of disputed amount (in Eq. US \$)	Arbitration Award Value if settled in contractor's favour (in Eq. US \$)	Reasons for disputes




APPLICATION FORM – 10

PAGE ____ OF ____ PAGES

ADDITIONAL INFORMATION

NAME OF THE CONSTRUCTION COMPANY (SOLE APPLICANT); PARTNER OF A JOINT VENTURE AND/OR SUB-CONTRACTOR(S):

Add any further information that the Applicant considers to be relevant to the evaluation of application for prequalification. If the Applicant wishes to attach other documents, list them below.



APPLICATION FORM – 11

PAGE ____ OF ____ PAGES

LIST OF APPLICATION FORMS

Name of the Company (Sole Applicant); Partner of a Joint Venture and/or Subcontractor(s):

Indicate total number of pages for each Form submitted with application.

Form No.	No. Title	
	Letter of Application	
1	General Information	
2	Sole Applicant/Joint Venture Record	
2A	Joint Venture Summary along with Undertaking by each Partner of JV and format for JV Agreement	
3	Tachnical Experience Record	
(incl. 3A & 3B)	Technical Experience Record	
4	Current Contract Commitments/Works in Progress	
5	Financial Data	
6	Quality Assurance	
7	Letter of Undertaking by the Sub-Contractor (including format for Joint Deed Undertaking and its Annexure "A")	
8	Undertaking from Parent/Holding Company (including Parent company agreement format)	
9	Litigation History	
10	Additional Information	
11	List of Application Forms	

Date _____

Authorized Signatory_____